







Play made easy — our mission, your joy. We're dedicated to simplifying your playground experience.

We're one company providing all the products you need to build your outdoor playground space, including shades, pavilions, and site furniture.

Learn more at superiorrecreationalproducts.com.

Superior Shade Superior Shelter Superior Amenities
Superior Playgrounds

YOUF CE resou

Our dedicated sales representatives are not just a voice on the phone, they're right where you are.

They stand ready to provide expert guidance and support, making your experience with us both convenient and tailored to your unique requirements.

Helping you say goodbye to bidding and hello to contract pricing.

To help ease the strain of bid solicitation, Superior has opportunities for organizations to utilize national purchasing power by buying our products through reputable purchasing cooperatives. Learn more at srpplayground.com/buying-cooperatives.











SRP SX

A themed playground is like an open book, where every structure and element tells a unique story.

A playground is a canvas for storytelling. As children climb, swing, and slide, they're not just having fun — they're living out stories of bravery, discovery, and friendship. As experts in creating one-of-a-kind playgrounds, our team will work with you to tell the story of your community through a themed playground.



View Our Designs on Page 32



















e Play
In Inches

Providing inclusive play opportunities for a community is essential to ensure that every child, of every ability and background, can experience the joys of play and social interaction. Inclusive playgrounds promote empathy, break down barriers, and foster a sense of belonging among children of diverse abilities.

Inclusive Play Considerations

Access Points

Provide multiple opportunities for individuals to independently access play and engage in intuitive play patterns.

Integration

Include play events that children of all abilities can access throughout the play environment in order to encourage inclusion among all children.

Variety

Offer a balance of play activities that support the physical, social-emotional, sensory, cognitive, and communicative needs of all children.

New!

The HelioNet combines the thrill of climbing, the joy of swinging, and the excitement of balance, all within a customizable shaded environment.

Learn more on page 100.















Featured products

The Tower Series offers an exhilarating experience that allows children to ascend to impressive heights while enjoying thrilling slides, challenging climbs, and panoramic views. These structures create an unforgettable environment for children to explore and conquer. These structures are designed fully enclosed with panels or barriers and meet ASTM standards for playground equipment.

Learn more on page 58.



Featured products

Our recycled playground line, Grounds For Play®, has the natural look of wood but requires minimal maintenance. The posts and decks are made from reclaimed post-consumer plastic products like milk jugs. What's more, our recycled line focuses on early childhood development with play themes around dramatic play, nature play, art play, and more.

Discover more at groundsforplay.com.

















Early Childhood Structures

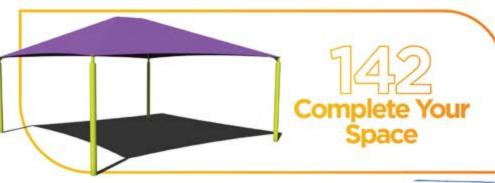




Freestanding Play

Structure Components











Themed Series Ages 2-5, 2-12, 5-12

Our talented team of skilled professionals can bring your ideas to life utilizing our Adventure, Expedition, or Recycled Series

as the base.

Go Green With our Recycled Series!

Tower Series Ages 5-12

Soaring to towering heights, our Tower Series features 5" steel posts and our tallest deck heights.



Adventure Series Ages 2-5, 2-12, 5-12

This budget-friendly series (our PS3) features a 3.5" post system, an 8' max deck height, and offers design flexibility for small spaces.



Expedition Series Ages 2-5, 2-12, 5-12

With its sturdy design, this 5" steel post (our PS5) and deck system is easy to install, offers the most design flexibility, features an 8' max deck height, and is ideal for inclusive play designs.



Active Series Ages 5-12

This 5" steel post series keeps children active with its obstacle course-like activities.



Recycled Series Ages 2-5, 2-12, 5-12

The decks, 6" posts, and barriers utilize 100% recycled material. This series is available through our themed series or you can learn more at groundsforplay.com.



All of our playgrounds feature a clean, no-clamp connection.







1	MODEL	AGES	CAPACITY	SIZE	USE ZONE	FALL HEIGHT	EST. TIMBER COUNT	ADA
	SRPFX-50373	2-12	130	45′ x 36′	57' x 47'	7′	55	Yes
	SRPFX-50372-01	5-12	104	66' x 40'	80′ x 48′	7′	61	Yes
J	SRPFX-50043-R3	5-12	59	34′ x 23′	46′ x 35′	7′	35	Yes





 MODEL
 AGES
 CAPACITY
 SIZE
 USE ZONE
 FALL HEIGHT
 EST. TIMBER COUNT
 ADA

 SRPFX-50290
 2-12
 38
 24' x 13'
 35' x 25'
 5'
 24
 Yes

 SRPFX-50218-R1
 5-12
 85
 30' x 23'
 42' x 35'
 6'
 34
 Yes

Want to see an overhead view?
See page 156

MODEL	AGES	CAPACITY	SIZE	USE ZONE	FALL HEIGHT	EST. TIMBER COUNT	ADA	
SRPFX-50302-R3	2-12	42	33' x 29'	45′ x 39′	6′	34	Yes	
SRPFX-50108-R2	2-12	114	41' x 21'	53' x 32'	6′	40	Yes	





Want to see an
overhead view?
See page 156.

36

MODEL	AGES	CAPACITY	SIZE	USE ZONE	FALL HEIGHT	EST. TIMBER COUNT	ADA
SRPFX-50333-01	2-12	54	24' x 20'	36′ x 30′	4′	29	Yes
SRPFX-50183	2-12	68	33' x 23'	45' x 35'	5′	33	Yes

d view?	Want to overhead See pag
---------	--------------------------------

MODEL	AGES	CAPACITY	SIZE	USE ZONE	FALL HEIGHT	EST. TIMBER COUNT	ADA	
SRPFX-50303-03	5-12	119	47' x 43'	58′ x 32′	10′	42	Yes	
SRPFX-50162-03	2-12	87	24' x 22'	36' x 22'	5′	30	Yes	







14/
Want to see an overhead view?
See page 156.

MODEL	AGES	CAPACITY	SIZE	USE ZONE	FALL HEIGHT	EST. TIMBER COUNT	ADA
SRPFX-50390-R1	5-12	168	46′ x 43′	58′ x 57′	13′	50	Yes
SRPFX-50350	2-12	199	56' x 29'	69' x 41'	6′	45	Yes

MODEL	AGES	CAPACITY	SIZE	USE ZONE	FALL HEIGHT	EST. TIMBER COUNT	ADA
SRPFX-50220-01	2-12	117	38′ x 35′	50′ x 47′	7′	43	Yes
SRPFX-50222-02	5-12	201	53' x 43'	66' x 57'	13′	51	Yes





Want to see an
overhead view?
See page 156.

MODEL	AGES	CAPACITY	SIZE	USE ZONE	FALL HEIGHT	EST. TIMBER COUNT	ADA
SRPFX-50240	2-12	85	42′ x 29′	52' x 41'	6′	40	Yes
SRPFX-50078-R1	2-5	35	21' x 19'	33' x 31'	4′	27	Yes

MODEL	AGES	CAPACITY	SIZE	USE ZONE	FALL HEIGHT	EST. TIMBER COUNT	ADA
SRPFX-50216	5-12	58	27' x 23'	39′ x 35′	6′	30	Yes
SRPFX-50234	5-12	39	24' x 19'	35′ x 34′	10′	29	Yes





Want to see an overhead view?
See page 156.

MODEL	AGES	CAPACITY	SIZE	USE ZONE	FALL HEIGHT	EST. TIMBER COUNT	ADA
SRPFX-50308=S1	5-12	172	48' x 30'	61' x 42'	7′	42	Yes
SRPFX-50074-R4	5-12	88	40' x 23'	49' x 33'	6′	38	Yes

Want to see an overhead view? See page 156.	
---	--

MODEL	AGES	CAPACITY	SIZE	USE ZONE	FALL HEIGHT	EST. TIMBER COUNT	ADA
SRPFX-50305	5-12	123	44' x 31'	56' x 42'	7′	48	Yes
SRPFX-50309	2-12	87	31' x 30'	43' x 43'	6′	37	Yes

SRPFX-50309Ages: 2-12 Years
Use Zone: 43' x 43'

Themed Economy Series



FX3-SHP512-001



Want to see an overhead view?	-
See page 156.	

44

MODEL	AGES	CAPACITY	SIZE	USE ZONE	FALL HEIGHT	EST. TIMBER COUNT	ADA
FX3-SHP212-001	2-12	45	30' x 19'	42′ x 31′	5′	30	Yes
FX3-SHP512-001	5-12	57	35′ x 24′	47' x 36'	7′	36	Yes



Concept Only*







Want to see an overhead view? See page 156.		overhead view?	
---	--	----------------	--

MODEL	AGES	CAPACITY	SIZE	USE ZONE	FALL HEIGHT	EST. TIMBER COUNT	ADA
FX3-NAT212-004	2-12	27	19' x 16'	31' x 28'	5′	34	Yes
FX3-NAT512-008	5-12	40	34' x 21'	46′ x 33′	7′	33	Yes

Themed Economy Series

FX3-FRM212-001 Ages: 2-12 Years Use Zone: 33' x 29' Concept Only*





FX3-FRM512-001



Want to see an
overhead view?
See page 156.

MODEL	AGES	CAPACITY	SIZE	USE ZONE	FALL HEIGHT	EST. TIMBER COUNT	ADA
FX3-FRM212-001	2-12	33	17' x 21'	33' x 29'	5′	26	Yes
FX3-FRM512-001	5-12	42	30' x 24'	44' x 38'	8′	38	Yes



FX3-CAS512-001



Want to see an overhead view?
See page 156.

MODEL	AGES	CAPACITY	SIZE	USE ZONE	FALL HEIGHT	EST. TIMBER COUNT	ADA
FX3-CAS212-001	2-12	22	21' x 12'	33' x 24'	5′	24	Yes
FX3-CAS512-001	5-12	28	24' x 24'	37' x 36'	7′	31	Yes





	MODEL	AGES	CAPACITY	SIZE	USE ZONE
ant to see an erhead view?	FX3-WST205-001	2-5	29	19' x 17'	31' x 29'
ee page 156.	FX3-WST212-001	WST205-001 2-5	29	19' x 19'	31' x 31'

48

MODEL	AGES	CAPACITY	SIZE	USE ZONE	FALL HEIGHT	EST. TIMBER COUNT	ADA
FX3-WST205-001	2-5	29	19' x 17'	31' x 29'	4'	25	Yes
FX3-WST212-001	2-12	29	19' x 19'	31' x 31'	5′	26	Yes





W	MODEL	AGES	CAPACITY	SIZE	USE ZONE	FALL HEIGHT	EST. TIMBER COUNT	ADA
Want to see an overhead view?	FX3-TRN212-001	2-12	41	28' x 16'	40' x 29'	6′	29	Yes
See page 156.	FX3-TRN512-001	5-12	51	39' x 16'	53′ x 27′	8′	36	Yes





Want to see an overhead view?
See page 156.

MODEL	AGES	CAPACITY	SIZE	USE ZONE	FALL HEIGHT	EST. TIMBER COUNT	ADA
R3FX-30157-R1	2-12	82	32′ x 25′	44' x 37'	6′	35	Yes
R3FX-30169	2-5	60-65	25' x 24'	37' x 36'	4'	31	Yes

R3FX-30187

Age Group: 2-5 Years Use Zone: 35' x 28'



R3FX-30156 Age Group: 2-5 Years Use Zone: 32' x 28'



R3FX-30191

Age Group: 2-5 Years Use Zone: 30' x 22'



	Want to see an
l	overhead view?
ı	See page 156.

MODEL	AGES	CAPACITY	SIZE	USE ZONE	FALL HEIGHT	EST. TIMBER COUNT	ADA
R3FX-30187	2-5	10-15	22' x 16'	35′ x 28′	4'	27	Yes
R3FX-30156	2-5	45-50	20' x 16'	32′ x 28′	4'	25	Yes
R3FX-30191	2-5	25-30	18' x 13'	30' x 22'	3′	22	Yes







Want to see an
overhead view?
See page 156.

MODEL	AGES	CAPACITY	SIZE	USE ZONE	FALL HEIGHT	EST. TIMBER COUNT	ADA
R3FX-30076-B	5-12	129	44' x 22'	59' x 34'	8′	43	Yes
R3FX-30076-A-R2	2-12	53	20' x 16'	32' x 29'	4′	24	Yes

MODEL	AGES	CAPACITY	SIZE	USE ZONE	FALL HEIGHT	EST. TIMBER COUNT	ADA
R3FX-30091-003	2-12	47	25′ x 17′	37' x 29'	6′	28	Yes
R3FX-30037-02	2-12	81	38' x 22'	50' x 34'	6′	37	Yes







Want to see a	n
overhead view	
See page 156	j.

MODEL	AGES	CAPACITY	SIZE	USE ZONE	FALL HEIGHT	EST. TIMBER COUNT	ADA
R3FX-30072-R1	5-12	140	64' x 44'	71′ x 56′	7′	62	Yes
R3FX-30038-R1	2-5	35	22' x 15'	34' x 27'	4'	26	Yes

Want to see an overhead view?
See page 156.

MODEL	AGES	CAPACITY	SIZE	USE ZONE	FALL HEIGHT	EST. TIMBER COUNT	ADA
R3FX-30055-R4	5-12	232	54′ x 47′	66' x 59'	8′	60	Yes
R3FX-30082-R2	5-12	99	31' x 28'	43' x 38'	6′	32	Yes





Want to see an overhead view?
See page 156.

MODEL	AGES	CAPACITY	SIZE	USE ZONE	FALL HEIGHT	EST. TIMBER COUNT	ADA
R3FX-30093-003	2-12	67	33' x 20'	45′ x 32′	5′	32	Yes
R3FX-30024-R1	2-12	80	29' x 27'	41' x 39'	5′	34	Yes

Want to see an overhead view?
See page 156.

MODEL	AGES	CAPACITY	SIZE	USE ZONE	FALL HEIGHT	EST. TIMBER COUNT	ADA
R3FX-30029-R2	5-12	120	49' x 37'	61' x 49'	7′	51	Yes
R3FX-30099	2-5	36	28' x 20'	40' x 32'	5′	30	Yes







	Want to see an
	overhead view?
1	See page 156.

MODEL	AGES	CAPACITY	SIZE	USE ZONE	FALL HEIGHT	EST. TIMBER COUNT	ADA	
FXT-50001	5-12	82	41' x 33'	60' x 49'	14′	46	Yes	
FXT-50000	5-12	82	41' x 33'	56' x 46'	14′	46	Yes	
FXT-50003	5-12	115	49' x 43'	62′ x 57′	13′	49	Yes	







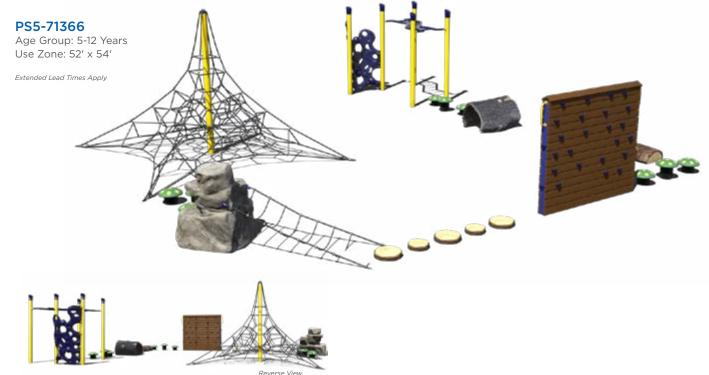
MODEL	AGES	CAPACITY	SIZE	USE ZONE	FALL HEIGHT	EST. TIMBER COUNT	ADA
FXT-50023	5-12	109	54′ x 49′	66′ x 63′	14′	62	Yes
FXT-50025	5-12	62	25' x 18'	37' x 30'	10′	29	Yes



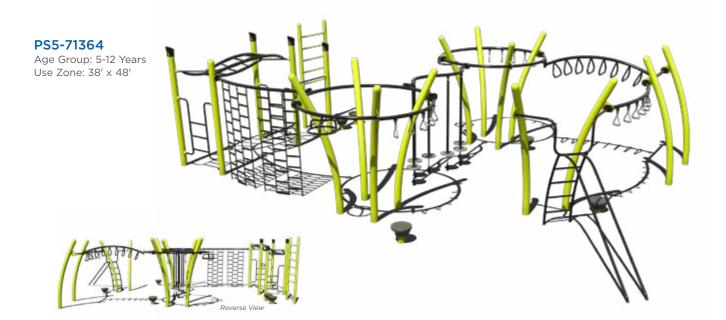
Want to see an	MODEL	AGES	CAPACITY	SIZE	USE ZONE	FALL HEIGHT	EST. TIMBER COUNT	ADA
overhead view?	FXT-50015	5-12	148	59′ x 57′	71′ x 66′	14′	77	Yes
See page 156.	FXT-50012	5-12	85	46' x 22'	58' x 34'	12′	41	Yes

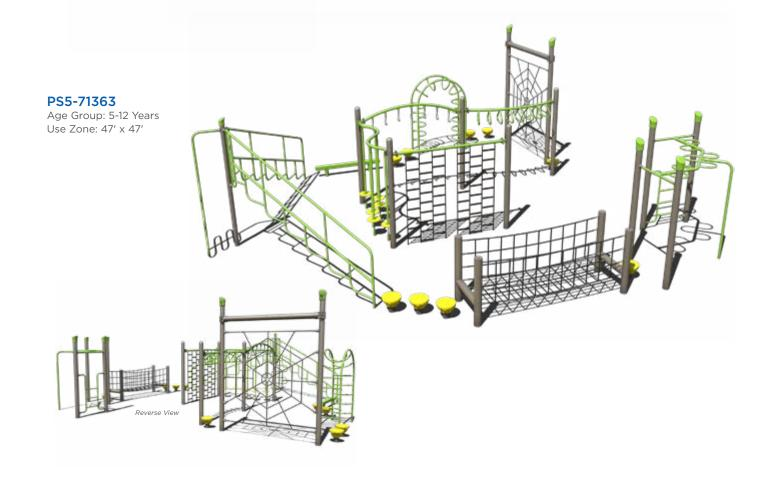






\\\\\\\\\\\\\\\\\\\\\\\\\\\\\\\\\\\\\\	MODEL	AGES	CAPACITY	SIZE	USE ZONE	FALL HEIGHT	EST. TIMBER COUNT
Want to see an overhead view?	PS5-71361	5-12	30-35	28' x 43'	40′ x 55′	7′	45
See page 156.	PS5-71366	5-12	30-35	40' x 37'	52' x 54'	7′	58





Want to see an	MODEL	AGES	CAPACITY	SIZE	USE ZONE	FALL HEIGHT	EST. TIMBER COUNT
overhead view?	PS5-71364	5-12	25-30	26' x 36'	38' x 48'	7′	40
See page 156.	PS5-71363	5-12	30-35	35' x 35'	47' x 47'	11′	43







See page 156.		Want to see an overhead view?
---------------	--	-------------------------------

MODEL	AGES	CAPACITY	SIZE	USE ZONE	FALL HEIGHT	EST. TIMBER COUNT	ADA
PS3-71844-1	5-12	69	40′ x 38′	52′ x 50′	6′	46	Yes
PS5-72546	5-12	70-75	52' x 16'	64′ x 28′	6′	41	Yes
PS3-33669-1	5-12	38	22' x 25'	34' x 37'	6′	31	Yes





Want to see an
overhead view?
See page 156.

MODEL	AGES	CAPACITY	SIZE	USE ZONE	FALL HEIGHT	EST. TIMBER COUNT	ADA
PS5-70851-2	5-12	100-110	42' x 46'	54′ x 58′	7′	48	Yes
PS3-71021	5-12	34	24' x 23'	36' x 35'	7′	28	Yes

Want to see an overhead view?
See page 156.

MODEL	AGES	CAPACITY	SIZE	USE ZONE	FALL HEIGHT	EST. TIMBER COUNT	ADA
PS3-71392-1	5-12	55-60	35′ x 30′	47' x 42'	7′	40	Yes
PS3-70058	5-12	30-35	31' x 22'	43' x 34'	5′	37	Yes

5-12 Years

Want to see an overhead view?
See page 156.








1	MODEL	AGES	CAPACITY	SIZE	USE ZONE	FALL HEIGHT	EST. TIMBER COUNT	ADA
	PS3-71784-1	5-12	45-50	43' x 30'	55′ x 42′	6′	42	Yes
	PS3-71731-1	5-12	40-45	36' x 23'	48′ x 35′	7′	42	Yes



	MODEL	AGES	CAPACITY	SIZE	USE ZONE	FALL HEIGHT	EST. TIMBER COUNT	ADA
Want to see an overhead view?	PS3-71814	5-12	40-45	35′ x 20′	47' x 42'	7′	41	Yes
See page 156.	PS3-72372	5-12	20-25	21' x 23'	33' x 35'	7′	29	Yes





Want to see an
overhead view?
See page 156.

MODEL	AGES	CAPACITY	SIZE	USE ZONE	FALL HEIGHT	EST. TIMBER COUNT	ADA
PS5-71096	2-12	35-40	26' x 23'	38′ x 35′	5′	30	Yes
PS3-71067	2-12	30-35	28' x 10'	40' x 22'	5′	32	Yes

overhead view? See page 156.

MODEL	AGES	CAPACITY	SIZE	USE ZONE	FALL HEIGHT	EST. TIMBER COUNT	ADA
PS3-71313	2-12	20-25	27' x 11'	39′ x 23′	6′	28	Yes
PS3-71816	2-12	40-45	32' x 21'	44' x 33'	5′	35	Yes







14/
Want to see an overhead view?
See page 156.

MODEL	AGES	CAPACITY	SIZE	USE ZONE	FALL HEIGHT	EST. TIMBER COUNT	ADA
PS3-33461-2	2-12	35-40	47' x 16'	59' x 28'	6′	39	Yes
PS3-70570	2-12	20-25	27' x 17'	39' x 29'	6′	28	Yes

Want to see an overhead view?
See page 156.

MODEL	AGES	CAPACITY	SIZE	USE ZONE	FALL HEIGHT	EST. TIMBER COUNT	ADA
PS3-31908	2-12	35-40	23' x 17'	35′ x 29′	4′	32	Yes
PS5-70244-4	2-12	75-80	37' x 25'	49' x 37'	5′	36	Yes

2-12 Years

Want to see an overhead view?
See page 156.





٦	MODEL	AGES	CAPACITY	SIZE	USE ZONE	FALL HEIGHT	EST. TIMBER COUNT	ADA
	PS3-72374	2-12	30-35	30′ x 13′	42′ x 25′	4'	30	Yes
	PS3-71835	2-12	40-45	35′ x 20′	47' x 32'	4'	35	Yes



PS3-71032

Age Group: 2-12 Years Use Zone: 33' x 30'

Available Without Shade PS3-71032-1





Want to see an
overhead view?
See page 156.

MODEL	AGES	CAPACITY	SIZE	USE ZONE	FALL HEIGHT	EST. TIMBER COUNT	ADA
PS3-72373	2-12	30-35	29' x 18'	41' x 30'	4'	33	Yes
PS3-71032	2-12	30-35	21' x 18'	33' x 30'	4'	30	Yes





Want to see an
overhead view?
See page 156.

MODEL	AGES	CAPACITY	SIZE	USE ZONE	FALL HEIGHT	EST. TIMBER COUNT	ADA
PS3-71158	2-5	20-25	16' x 12'	28' x 24'	3′	22	Yes
PS3-71586	2-5	25-30	17' x 16'	29' x 28'	4′	23	Yes

Want to see an
overhead view?
See page 156.

MODEL	AGES	CAPACITY	SIZE	USE ZONE	FALL HEIGHT	EST. TIMBER COUNT	ADA
PS3-72553	2-5	52	45′ x 26′	57′ x 38′	4'	39	Yes
PS3-71968	2-5	25-30	22' x 16'	34' x 28'	3'	26	Yes

2-5 Years

PS3-71098Age Group: 2-5 Years
Use Zone: 38' x 31'





PS3-71401

Age Group: 2-5 Years Use Zone: 30' x 33'

Available Without Shade PS3-71401-1





Want to see an overhead view?
See page 156.

MODEL	AGES	CAPACITY	SIZE	USE ZONE	FALL HEIGHT	EST. TIMBER COUNT	ADA
PS3-71098	2-5	30-35	26' x 19'	38' x 31'	3′	30	Yes
PS3-71401	2-5	35-40	18' x 21'	30' x 33'	3′	27	Yes





March to account	MODEL	AGES	CAPACITY	SIZE	USE ZONE	FALL HEIGHT	EST. TIMBER COUNT	ADA
Want to see an overhead view?	PS3-31400-1	2-5	30-35	24′ x 15′	38′ x 28′	5′	34	Yes
See page 156.	PS3-72549	2-5	25-30	30′ x 18′	42' x 30'	4'	33	Yes

Quick Ship 🖘

Choose from these six play structures in either the Terra or Spring Storm color scheme and your playground will ship within ten business days, excluding holidays.

PS3-70693

Age Group: 2-5 Years Use Zone: 32' x 22'







PS3-72216 Age Group: 2-5 Years Use Zone: 28' x 27'





PS3-31905

Age Group: 2-12 Years Use Zone: 30' x 30'





Want to see an overhead view?
See page 156.

MODEL	AGES	CAPACITY	SIZE	USE ZONE	FALL HEIGHT	EST. TIMBER COUNT	ADA	
PS3-70693	2-5	20-25	20' x 10'	32' x 22'	3'	22	Yes	
PS3-72216	2-5	15-20	16' x 15'	28' x 27'	3'	25	Yes	
PS3-31905	2-12	20-25	18' x 18'	30' x 30'	5′	25	Yes	



PS3-72329

Age Group: 5-12 Years Use Zone: 36' x 31'





PS3-32207

Age Group: 5-12 Years Use Zone: 30' x 30'







PS3-72338

Age Group: 5-12 Years Use Zone: 37' x 32'









See page 156.	Want to see an overhead view?

MODEL	AGES	CAPACITY	SIZE	USE ZONE	FALL HEIGHT	EST. TIMBER COUNT	ADA
PS3-72329	5-12	25-30	24' x 19'	36' x 31'	6′	28	Yes
PS3-32207	5-12	15-20	18' x 18'	30' x 30'	7′	26	Yes
PS3-72338	5-12	35-40	25' x 20'	37' x 32'	6′	31	Yes

















AIG012

Age Group: 6-23 Months Capacity: 7 Structure Size: 11' x 2 ½' Use Zone: 24' x 15' Includes:

- Slide
- Bongos
- Finger Maze
- Stairs





AIG021

Age Group: 6-23 Months Capacity: 8 Structure Size: 11' x 6' Use Zone: 24' x 19' Includes:

- Slide
- Bongos
- Shape Spinners
- Stairs
- Sound Cylinder and Bead Panel
- Arch Climber





AIG031

Age Group: 6-23 Months Capacity: 9 Structure Size: 11' x 8 ½' Use Zone: 24' x 21' Includes:

- Slide
- Bongos
- Spin and Find
- Stairs
- Texture Panel
- Texture Climber



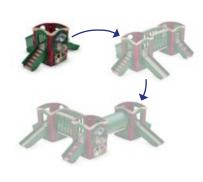


Phase One

Structure: TFR0520XX Age Group: 6-23 Months Capacity: 5 Structure Size: 8' x 6' Includes:

- Stairs
- Slide
- Bubble Window
- Texture Panel
- Climber



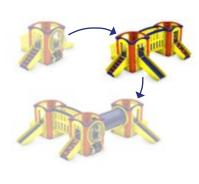


Phase Two

Structure: TFR0533XX Age Group: 6-23 Months Capacity: 10 Structure Size: 12' x 8' Includes:

- Phase One
- Bridge
- Climber
- Stairs
- Activity Panels





Phase Three

Structure: TFR0518XX Age Group: 6-23 Months Capacity: 15 Structure Size: 14' x 15' Includes:

- Phase Two
- Crawl Tube
- Slide
- Activity Panels







Discovery Centers®

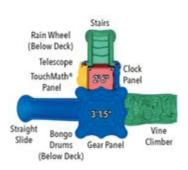
These units offer standards-based developmental and educational activities. They are easy to assemble and come with a 10-year limited warranty on upright posts and a 5-year limited warranty on plastic. Colors are shown. Mounting options available are ground spike or anchor bolt. Inquire about part numbers for each.

Discovery Center 2

Structure: Inquire for part number Age Group: 2-5 Years

Use Zone: 22' × 27'





Discovery Center 4
Structure: Inquire for part number

Age Group: 2-5 Years **Use Zone:** 27' x 28'



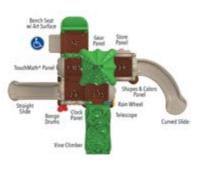


Discovery Center 5

Structure: Inquire for part number Age Group: 2-5 Years

Use Zone: 28' x 31'





MODEL	AGES	CAPACITY	USE ZONE	FALL HEIGHT	MOUNTING
Discovery Center 2	2-5	10-15	22' x 27'	3′ 1.5″	Ground Spike or Anchor Bolt
Discovery Center 4	2-5	15-20	27' x 28'	3′ 1.5″	Ground Spike or Anchor Bolt
Discovery Center 5	2-5	20-25	28' x 31'	3′ 9″	Ground Spike or Anchor Bolt

Seedling

Structure: Inquire for part number **Age Group:** 6-23 Months **Use Zone:** 13' 7" x 13' 5"





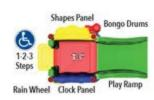
Super Sprout

Structure: Inquire for part number Age Group: 6-23 Months

Use Zone: 14′ 2″ × 10′ 5″

Meets ASTM F1487 Standards



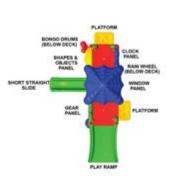


Sapling

Structure: Inquire for part number Age Group: 6-23 Months

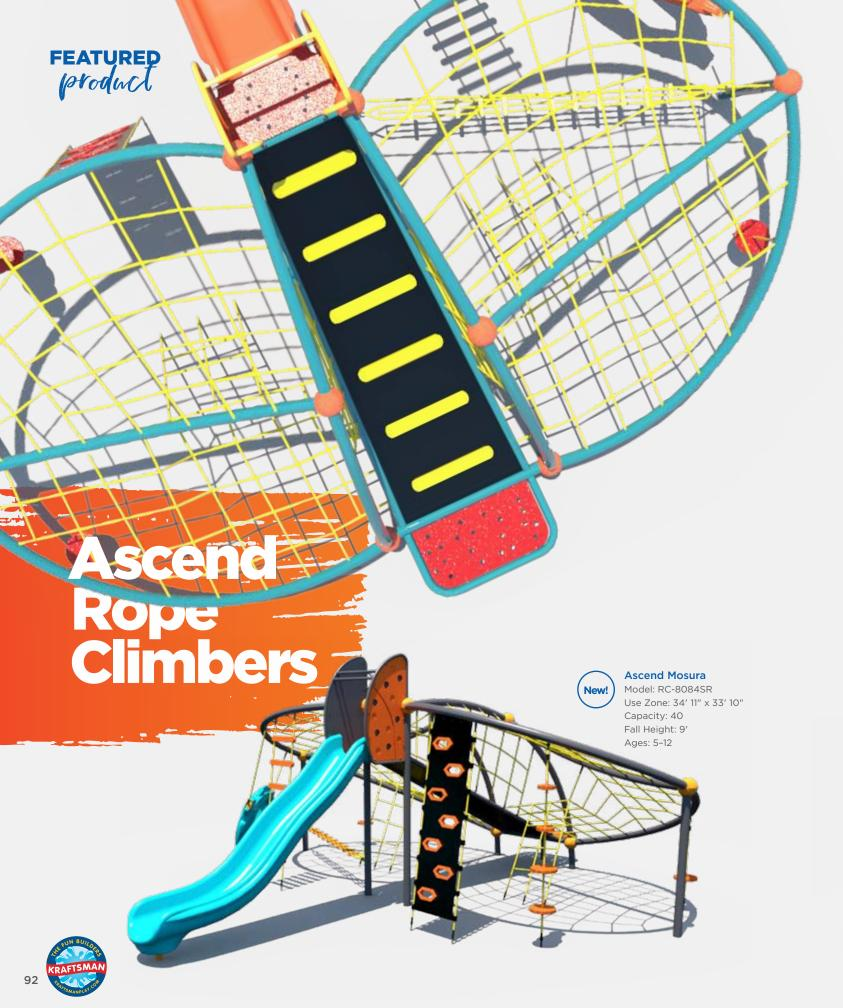
Use Zone: 14' 5" x 19' 6"

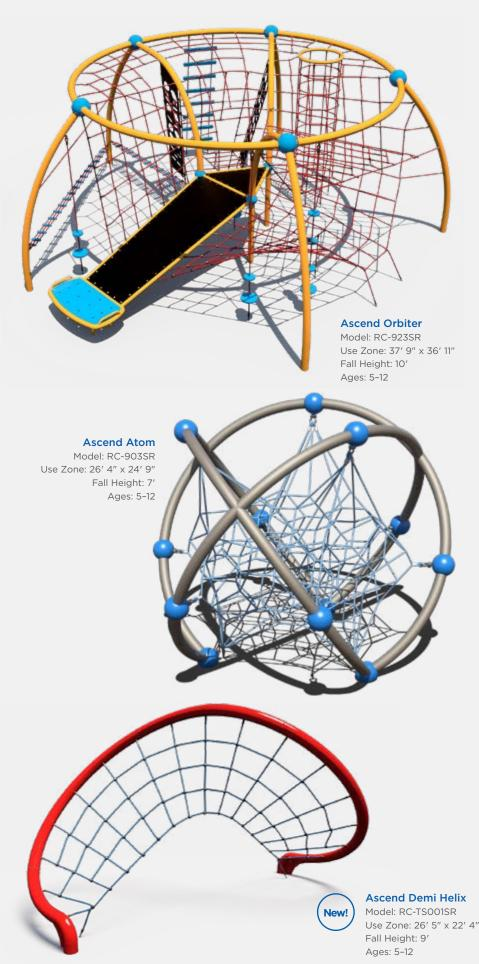




MODEL	AGES	CAPACITY	USE ZONE	FALL HEIGHT	MOUNTING
Seedling	6-23 Months	8-10	13′ 7″ × 13′ 5″	1′ 10″	Ground Spike or Anchor Bolt
Super Sprout	6-23 Months	6-8	14′ 2″ × 10′ 5″	1′ 3″	Ground Spike or Anchor Bolt
Sapling	6-23 Months	15-25	14′ 5″ × 19′ 6″	1′ 10″	Ground Spike or Anchor Bolt



















Model: RC-8075 Use Zone: 29' x 36' Fall Height: 14' Ages: 5-12



Model: RC-X2-MSR Use Zone: 23' 3" x 22' 11" Fall Height: 10' Ages: 5-12






Ascend Thrill Swirl Tower Model: RC-1701-SR Use Zone: 24' x 24' Fall Height: 9' Ages: 5-12


Fall Height: 10'

Ages: 5-12

Model: RC-TS006SR Use Zone: 33' 4" x 22' 4" Fall Height: 9' Ages: 5-12

















10' Ascend Web Whirl Spins Model: RC-2000-FSR Use Zone: 22' 10" x 22' 10" Fall Height: 7' Ages: 5-12

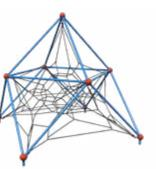


14' Ascend Web Whirl Spins Model: RC-2100-FSR Use Zone: 22' 10" x 22' 10" Fall Height: 10' Ages: 5-12






18' Ascend Peak Max Model: RC-805SR Use Zone: 29' 2" x 29' 2" Fall Height: 6' Ages: 5-12



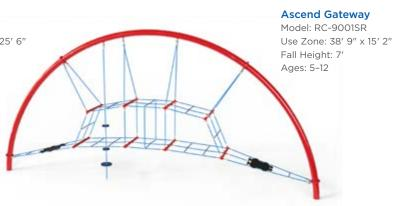
14' Ascend Peak Model: RC-802SR Use Zone: 25' 10" x 25' 10" Fall Height: 8' Ages: 5-12



12' Ascend Peak Model: RC-808SR Use Zone: 24' 8" x 24' 8" Fall Height: 8' Ages: 5-12



Ascend Arch Model: RC-909SR Use Zone: 25' 6" x 25' 6" Fall Height: 6' Ages: 5-12







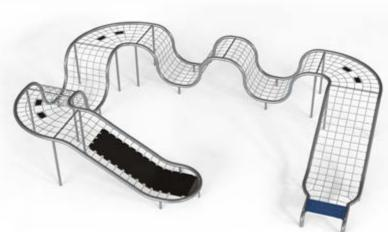
Ascend Tall Loop Track

Model: RC-R003SR Use Zone: 40' 10" x 40' 10" Fall Height: 8' Ages: 5-12



Ascend Low Loop Track

Model: RC-M001-1SR Use Zone: 31' 3" x 28' 1" Fall Height: 5' Ages: 5-12



Model: RC-M006SR

Fall Height: 5'

Ages: 5-12


Use Zone: 41' 10" x 35' 1"

Ascend Tall Wave Track

Model: RC-R001SR Use Zone: 53' 1" x 40' 10" Fall Height: 7' Ages: 5-12







Ascend Overlook with Slide

Model: RC-SH102T-SR Fall Height: 5' Use Zone: 38' 6" x 31' 2" Ages: 5-12



Ascend Overlook Model: RC-SH101-SR Fall Height: 5' Use Zone: 22' 10" x 22' 10"





Use Zone: 96' 3" X 84' 9" Fall Height: 8' Ages: 5-12



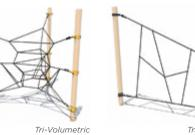


Choose a Pre-Configured Design or Customize Your Own HelioNet

- 1 Choose a Hexagon or Square Shape
- 2 Choose Your Components

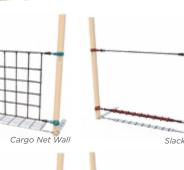


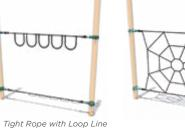













Spider Web

With Shade






HelioNet Model: HLN-6001 Use Zone: 28' x 26' Fall Height: 8' Ages: 5-12



HelioNet Model: HLN-4002 Use Zone: 20' x 20' Fall Height: 7' Ages: 5-12



Model: HLN-4003 Use Zone: 20' x 20' Fall Height: 7' Ages: 5-12

Without Shade

Without Shade Options Not Customizable



Ascend Quest 8 Course

Model: RC-A008SR Use Zone: 34' 7" x 32' 5" Fall Height: 7' Ages: 5-12



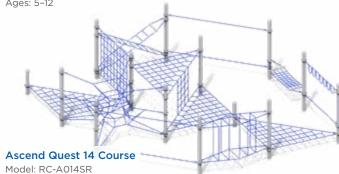
Fall Height: 7' Ages: 5-12



Model: RC-A007SR Use Zone: 26' 8" x 26' 8" Fall Height: 7' Ages: 5-12



Model: RC-A009SR Use Zone: 44' 5" x 42' 3" Fall Height: 7' Ages: 5-12



Use Zone: 44' 5" x 43' 2" Fall Height: 7' Ages: 5-12



Model: RC-A015SR Use Zone: 56' 2" x 39' 4" Fall Height: 7' Ages: 5-12

Climbers







Hump

Mole Hill


Height: 6'

Ages: 5-12

Model: 87000010XX

Use Zone: 26' x 26'

Model: 87000020XX Use Zone: 24' x 24'



Tri-Pent

Height: 4'

Ages: 5-12

Use Zone: 21' x 21'







Mini Half Dome Model: 87000023XX


Model: 87000026XX Use Zone: 20' x 18' Height: 6' Ages: 5-12



Mini Arch Model: 87000011XX Use Zone: 20' x 17' Height: 4' Ages: 5-12



Half Dome Model: 87000024XX Use Zone: 27' x 20' Height: 10' Ages: 5-12



Wiggle Walk Bubble Trek Model: TFR0750XX Use Zone: 38' x 16'

Fall Height: 7' Ages: 5-12



Tri-Rung Bubble Trek

Model: TFR0751XX Use Zone: 38' x 16' Fall Height: 7' Ages: 5-12



Bubble Storm Climber Model: EFR0160XX Use Zone: 22' x 22' Ages: 5-12

Delta Dome Climber

Model: TFR0728XX

Use Zone: 27' x 27'

Fall Height: 70"

Ages: 5-12

8-Section Bubble Wall Circle

Model: EFR0070XX Use Zone: 26' x 26' Ages: 5-12



4-Section Bubble Wall

Model: EFR0068XX Use Zone: 14' x 30' Ages: 5-12



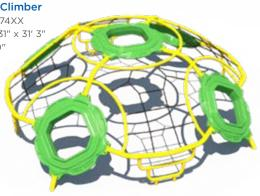
4-Section Short Bubble Wall

Model: EFR0158XX Use Zone: 14' x 30' Ages: 2-5



Tetra Dome Climber Model: TFR0674XX Use Zone: 31' 31" x 31'

Fall Height: 70" Ages: 5-12



Freestanding Play 103

102



Climbers













Fire Station Climber Model: TFR05580XX

Model: TFR05580X Use Zone: 26' x 26' Ages: 5-12



Moon Crater

Model: TFR0655XX Use Zone: 21' x 21' Height: 4 ½' Ages: 2-12 Only available in Colors Shown



Parallel Bars

Model: 9000001XX Ages: 2-5, 5-12



Lateral Rock Wall

Model: RECF0043XX Use Zone: 21' x 13' Ages: 5-12



Chain Climbing Wall

Use Zone: 20' x 12' Ages: 5-12

3.5" Post Model: 90007103XX

5" Post Model: 90007003XX



Vertical Spider Net Climber

Model: EFR0103XX Use Zone: 21' x 12' Fall Height: 9' Ages: 5-12




Hex Net Climber

Model: EFR0109XX Fall Height: 4' Use Zone: 20' x 19' Ages: 5-12



Overhead Ladders







Trapeze Ring

Model: AFR0098XX Use Zone: 16' x 21' Ages: 5-12

Over Under

Model: AFR0165XX Use Zone: 21' x 18' Ages: 5-12

10' Track Glide

Model: AFR0118XX Use Zone: 16' x 21' Ages: 5-12

Three Wheel Swinger

Model: AFR0116XX Use Zone: 16' x 21' Ages: 5-12

360° Orbital Ladder

Model: EFR0072XX Use Zone: 23' x 21' Ages: 5-12



Loop Rung

Model: AFR0104XX Use Zone: 16' x 21' Ages: 5-12

Wavy Rung

Model: AFR0114XX Use Zone: 16' x 21' Ages: 5-12



ADA Horizontal Ladder Jr. Horizontal Ladder

Model: TFR16928XX Use Zone: 23' x 16' Ages: 5-12




Model: 90009000XX Use Zone: 24' x 15' Ages: 5-12



Chin Bar

Ages: 5-12 **1 Bar:** AFR0039XX 2 Bars: AFR0122XX 3 Bars: AFR0124XX



Single & Double Turn Slide

Left Config.: 4' Deck Height Right Config.: 3' to 5' Deck Heights Ages: 2-5, 5-12

7 (903. 2 0, 0 12			
Deck Height	Curves To	Item Number	
3′	Right	AFR0273XX	
4'	Left	AFR0276XX	
4	Right	AFR0277XX	
	Right	AFR0280XX	
5'	Right Turn Double	AFR0281XX	





Single Straight Slide

Decks: 3' to 8' Ages: 2-5, 5-12

Deck Height	Item Number
3′	AFR0271XX
4′	AFR0274XX
5′	AFR0278XX
6′	AFR0282XX
8′	AFR0284XX



Single Stainless Steel Slide

Decks: 3' to 8' Ages: 2-5, 5-12

Deck Height	Item Number
3'	AFR0285XX
4'	AFR0286XX
5′	AFR0287XX
6′	AFR0288XX
8′	AFR0289XX
8′	AFR0289XX



Double Stainless Steel Slide

Decks: 3' to 8' Ages: 2-5, 5-12

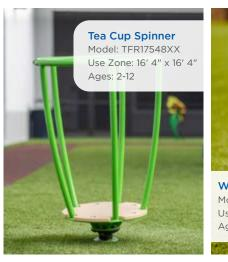
Deck Height	Item Number
3′	AFR0290XX
4′	AFR0291XX
5′	AFR0292XX
6′	AFR0293XX
8′	AFR0294XX



Motion Motion





























Ages: 2-5, 5-12





Spin About Model: TFR08714XX Use Zone: 14' x 14' Ages: 5-12

Gravity Bowl Model: PLD0005XX Use Zone: 14' 9" x 14' 9" Ages: 2-12

Aero Whirl Model: PLD0007XX Use Zone: 23' x 23' Ages: 5-12

Spinner Model: PLD0004XX Use Zone: 14' x 14' Ages: 2-12


Orbit Model: PLD0009XX Use Zone: 18' x 18' Ages: 5-12




Motion Motion























Shuttle Rider Model: TFS0047XX Use Zone: 17' x 17' Ages: 2-5



Motorcycle Rider Use Zone: 17' x 17' Ages: 2-5

1 Seat: TFS0025XX 2 Seat: TFS0023XX



Wally the Whale Rider Model: 90018201XX

Use Zone: 17' x 17' Ages: 2-12



Freddie the Frog Rider Pig Rider Model: 90018202XX

Use Zone: 17' x 17' Ages: 2-12



Model: TFS0027XX Use Zone: 17' x 17' Ages: 12-23 Months, 2-5



Alligator Rider

Model: TFR0510XX Use Zone: 17' x 17' Ages: 2-5



Turtle Rider

Model: TFS0048XX Use Zone: 17' x 17' Ages: 2-5, 5-12



Bear Rider

Model: TFS0020XX Use Zone: 17' x 17' Ages: 12-23 Months, 2-5



Stegosaurus Rider


Model: TFS0032XX Use Zone: 17' x 17' Ages: 12-23 Months, 2-5



Lion Rider

Model: TFS0028XX Use Zone: 17' x 17' Ages: 12-23 Months, 2-5









Swing Frames & Zip Line

Single Post Swing Frames

Constructed from 5" (without shade) or 6%" (with shade) diameter steel, these frames feature an 8' height and are available with or without shade. Version with shade is IPEMA Certified and ASTM F1487-17 Compliant.

Without Shade

Bays	Item Number	Use Zone	
 1	TFR0622XX	24' x 32'	
 2	TFR0623XX	36′ x 32′	
 3	TFR0624XX	47' x 32'	
 4	TFR0625XX	59′ x 32′	
 Add-A-Bay	TFR0627XX	Add 11' x 32'	

With Standard Shade

Bays	Item Number	Use Zone
1	RSW23516G	24' x 32'
2	RSW3516G	36' x 32'
3	RSW46516G	47' x 32'
4	RSW5816G	58′ x 32′



Add-On Cantilever Swing

Our Cantilever Swing is an add-on swing option for our Single Post Swing Frame Without Shade. Product includes a bucket seat, fittings, and a horizontal arm.

Ages 6-23 Months Ages 24-47 Months
Model: EFR0150XX Model: EFR0148XX

Arch Swing Frame For Traditional Swing Seats

Post Size	Bays	Item Number	Use Zone
	1	TFR3501XX	24' x 32'
	2	TFR3502XX	36' x 32'
3.5"	3	TFR3503XX	48′ x 32′
	4	TFR3504XX	58′ x 32′
	Add-A-Bay	TFR3500XX	Add 11' x 32'
	1	EFR0116XX	24' x 32'
	2	EFR0117XX	36′ x 32′
5"	3	EFR0118XX	48′ x 32′
	4	EFR0119XX	58′ x 32′
	Add-A-Bay	EFR0120XX	Add 11' x 32'

For Tire Swings

Our tire swing frame is made from 5" steel tubing.

Bays	Item Number	Use Zone
1	90015991XX	22' x 28'
2	90015992XX	22' x 44'
3	90015993XX	22' x 59'
4	90015994XX	22' x 74'
Add-A-Bay	90945900XX	Add 11' x 22'

Standard Swing Frames

Constructed from 2 $\frac{3}{6}$ " galvanized steel tubing with cast aluminum junctions, these swing frames feature an 8' or 10' height. The part numbers below are for galvanized frames. To order a powder coated frame for an upcharge, replace "XX" with "PC" in the part number.

Bi-Pod

Available in an 8' height only.

		- / /	
Bays	Item Number	Use Zone	
1	90015401XX	25' x 32'	
2	90015402XX	36' x 32'	
3	90015403XX	47' x 32'	
Add-A-Bay	90915400XX	Add 11' x 32'	

Tri-Pod

Heigh	t Bays	Item Number	Use Zone
	1	90015301XX	33' x 32'
8′	2	90015302XX	45′ x 32′
0	3	90015303XX	56′ x 32′
	Add-A-Bay	90015300XX	33' x 32'
	1	90015311XX	36′ x 40′
10′	2	90015312XX	47' x 40'
10	3	90015313XX	58′ x 40′
	Add-A-Bay	90015391XX	Add 11' x 32'

Inclusive Team Swing

Frame	Standard	Add-A-Bay
3.5"	PLD0018XX	PLD0019XX
5"	PLD0021XX	PLD0022XX



Zip Line

Ages: 5-12

 75' Length
 100' Length

 Model: EFR0132XX
 Model: EFR0

 Use Zone: 105' x 22'
 Use Zone: 128









Swing Seats & Accessories



See Me Swing

The See Me Swing is designed to allow adult and child to swing while

Ages 6-23 Months

Model: TFR0660XX Bucket Seat Only Available in Black

Ages 24-47 Months

Model: TFR0662XX



Belt Seats

Our molded belt seats feature galvanized triangle hardware and high carbon steel spring inserts to resist vandalism. Available in red, yellow, green, blue, black, and tan. Galvanized or yellow PVC coated chain is available. Sold as a set of two.

Chain Type	Chain Link	Item Number
Galvanized	8′	90015108XX
	10′	90015110XX
Yellow PVC	8′	90015208XX
	10′	90015210XX



Bucket Seats

Our full bucket seats feature high backs and full stainless steel inserts. These seats are available as for ages 24-47 months with 54" chains in red, yellow, green, blue, or black. Sold as a set of two.

Chain Type	Item Number
Galvanized	90015130XX
Yellow PVC	90015230XX



Tire Swing Seats

Our Tire Swing Seat includes one tire and all galvanized chains and hardware. Order one item number per bay. Tires are made from durable, black roto-molded plastic. Model: TFR0612XX



Inclusive

Inclusive Swing Seat Set

This seat is designed for children aged 2-5 or 5-12 who need support to maintain a seated position. Each seat comes with galvanized chain. Available in any roto-molded plastic color with a yellow or beige brace. Ages 2-5 version pictured. Ages 5-12 does not feature leg support tabs.

Ages	Item Number		
2-5	BSIS-25		
5-12	BSIS-512		



Beveled Swing Mat

40" x 40" x 1 ½" Model: WM-05



Spinner Mat

8' Octagon 6" Inch Center Hole Model: TFR0718XX





Soccer Goals Set

Model: 60019202XX Ages: 2-12 Dimensions: 12' x 6' Height Includes Two Goals with Nets Replacement Nets MSC-1585XX



Triple Toss

Model: TRT-10




Tether Ball


Model: 60019301XX Ages: 2-12

Replacement Ball with Cord Standard Ball 60019311XX Fireball 60019411XX

Nature-Inspired Play

Nature-Inspired Play & Balance



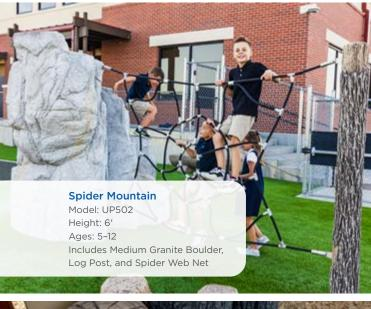
























Half Play Spheres

Balance Beam

Ages: 2-5, 5-12 (Depending on Installation Height)

Style	Length	Use Zone	Item Number
Zig-Zag	9.75′	15′ x 22′	90021016XX
Straight	6′	13′ x 18′	90021006XX
	8′	13' x 20'	90021008XX



L	₋ily	Р	ad	V	۷a	lk
A	\ge	s: :	2-5	5, 5	5-1	2

Number of Pads	Use Zone	Item Number
1	N/A	TFR14881XX
3	15' x 12'	90021200XX
5	15' x 18'	90021100XX



Tree Slices Set

Model: 5TSL

Ages: 2-12

Musical Instruments

















Musical Instruments



Solo with Aluminum Keys Model: TFR0745XX Includes In-Ground Mount Kit



Model: TFR0746XX Includes In-Ground Mount Kit



Model: TFR0748XX Includes In-Ground Mount Kit



Additional Mallets Sold Separately

Inclusive Mallets Also Available

Model: TFR0747XX Includes In-Ground Mount Kit



Model: HRP-IG-SRP Includes Surface/In-Ground Mount



Model: MELD-#-REC-SRP In-Ground or Surface Mount



Calypso Model: CPSO-#-IG-SRP Green (G) or Gray (S) Posts



Model: SWRL-#-REC-SRP In-Ground or Surface Mount



Imbarimba Model: IMBA-#-REC-SRP In-Ground or Surface Mount



Pegasus Model: PEG-#-REC-SRP In-Ground or Surface Mount



Griffin Model: GRIF-#-REC-SRP In-Ground or Surface Mount



Pagoda Bells Model: PBEL-IG-REC-SRP Includes In-Ground Mount



Model: MRAY-IG-SRP Includes Surface/In-Ground Mount



Rhythm Model: RHYT-#-REC-SRP In-Ground or Surface Mount



Tenor Tree Model: TREE-#-SRP In-Ground or Surface Mount



Model: CATR-#-SRP In-Ground or Surface Mount

Dramatic Play





Includes: Freestanding Gas Station Facade, Freestanding Store Front, a pair of Talk Tubes, and three Traffic Signs

Rubber track and Ground Level Arch Bridge not included.



Trike Shed Model: RECF0081XX



Model: 90000004XX Ages: 2-5, 5-12



Standard Gas Station Facade Ground Level Arch Bridge Model: AFR0008XX Ages: 2-12

Talk Tube Ages: 2-5, 5-12 Mount: In-ground

3.5" Post: TFR04700XX 5" Post: TFR04699XX

Traffic Signs



Railroad Crossing Model: TFR12150XX Size: 24" x 24"



Traffic Light Model: TFR16072XX Size: 10" x 32"



Model: TFR08297XX Size: 24" x 24"



Model: TFR09022XX Size: 241/4" x 241/4"



No Parking Model: TFR12151XX Size: 20" x 24"

Dramatic Play











School Bus Spring Mounted: 46515* Post Mounted: 49221 Ages: 2-5 *Use Zone: 20' x 16'



Lifeguard Vehicle Model: TFR0653XX Ages: 2-12 Clearance Zone: 17' x 13'




Ambulance Spring Mounted: 46520 Post Mounted: 47507 Ages: 2-5 Use Zone: 20' x 16'



Off-Road Truck Model: 49222 Ages: 2-5 Clearance Zone: 16' x 11'

What's the difference between a use zone and a clearance zone? A use, or safety, zone is the amount of required clear space around play equipment. A clearance zone is the suggested amount of clear space when no use zone is required.



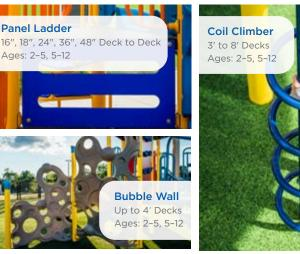




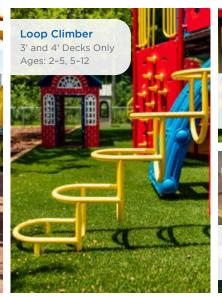


Deck 2' to 8'

4', 6', 8' Decks











Delta Arch Climber 4', 5', and 6' Decks Only Ages: 5-12



Ages: 2-5, 5-12

Delta Mountain Climber Tetra Double Climber 3' to 6' Decks Ages: 2-5, 5-12

3' to 6' Decks Ages: 2-5, 5-12

Tetra Twist Climber 3' to 8' Decks Ages: 2-5, 5-12



Lava Climber New! 3' to 6' Decks Ages: 2-12



Astro Climber New! 3' to 4' Decks Ages: 2-12



Arch Plank Climber Tree Climber New! 4' Decks Only



2' to 8' Decks Ages: 2-5, 5-12



Sliding Pole 2' to 6' Decks Ages: 5-12



Sail Climber 3' to 8' Decks Ages: 2-5, 5-12



Vertical Ladder 2' to 8' Decks Ages: 2-5, 5-12



Quick Climber 2' to 8' Decks Ages: 2-5, 5-12



Zipper Climber 3' to 8' Decks Ages: 2-5, 5-12



Man Hole Climber 2' to 8' Decks Ages: 5-12



Disk Climber Deck Must Be Even or Higher Than Top Disk Ages: 2-5, 5-12



Ribbon Climber 3' to 8' Decks Ages: 5-12



Ring Climber 3' Decks Only Ages: 2-5, 5-12




2' to 5' Decks Ages: 2-5, 5-12



PVC Cargo Net Climber Hex Net Climber 4' to 6' Decks Ages: 2-5, 5-12 Black Netting Only


Climbers Bridges & Deck Connectors









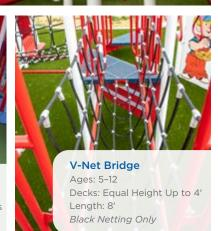












Circular Net Bridge

Decks: Equal Height Up to 4'

Ages: 5-12


Length: 8' Black Netting Only













Cargo Net Bridge Ages: 5-12 Decks: Max deck height is 4'. Can have transition decks up to 36". Length: 8'

Black Netting Only

Length: 8'




Catwalk Net Bridge

Ages: 5-12 Decks: Equal Height Up to 4' Black Netting Only



Vertical Spider Net Bridge Ages: 5-12 Decks: Up to 4' Black Netting Only




Hex Net Bridge


Ages: 5-12 Decks: Max deck height is 4'. Can have transition decks up to 36". Length: 8' Black Netting Only




Bridges & Deck Connectors









Chain Link Climber
Ages: 5-12
Decks: Unequal Height (36" and 48")


Length: 11'



90° Bridge Ages: 2-12 Decks: 2' to 8' Heights




Rock Face Traverse Link
Ages: 5-12
Decks: 4'
Length: 8'



Inclined 2' Bubble Tunnel Ages: 2-12 Decks: Unequal Height Length: 4'




Ages: 5-12
Decks: 1' to 4' Heights
Length: 8'



Challenge Bridge Ages: 5-12 Decks: 2' to 2 ½' Heights Length: 8'



Arch Bridge Transition
Ages: 2-12
Decks: Unequal Height (1' Elevation)
Length: 4'



Straight Crawl Tunnel
4', 6', and 8' Lengths
Ages: 2-5, 5-12
Available for 5" Posts with 48" Decks
or 3.5" Posts with 46.5" Decks



Inclined Crawl Tunnel
12" and 24" Incline
Ages: 2-5, 5-12
Decks: Unequal Height
Available for 5" Posts with 48" Decks
or 3.5" Posts with 46.5" Decks



Squiggle Walk Bridge Ages: 5-12 Decks: 1' to 2 ½' Heights Length: 8'


128



Funnel Bridge with HDPE Barriers Ages: 2-12 Decks: 2' to 8' Heights Length: 8'



Funnel Bridge with Mesh Barriers Ages: 2-12 Decks: 2' to 8' Heights Length: 8'



Curved Crawl Tunnel 60°, 90°, and 180° Curve Degrees Ages: 2-5, 5-12 Available for 5" Posts with 48" Decks or 3.5" Posts with 46.5" Decks



Zig-Zag Crawl Tunnel
Left or Right Zig-Zag
Ages: 2-5, 5-12
Decks: Equal Height Offset by 24"
Available for 5" Posts with 48" Decks
or 3.5" Posts with 46.5" Decks



Ages: 2-5, 5-12 Length: 8' Available for 5" Posts with 48" Decks or 3.5" Posts with 46.5" Decks

Components 129

Active Components









Curved Wheel Swinger Ages: 5-12



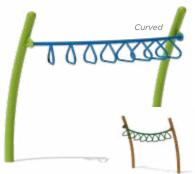
Curved Corner Trapeze Ring Ages: 5-12



Rail Glide Ages: 5-12



Straight, Curved Ages: 5-12



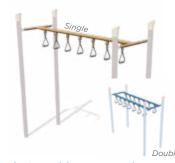
Tri-Rung LadderArched, Inverted Arched, Curved

Ages: 5-12

Overhead Events



Tri-RungStraight, Zig-Zag, Wavy, 90°, Arched
8' or 12' (Straight Only) Length
Ages: 5-12



Single & Double Trapeze Ring Straight and 90° (Single Only) 8' Length Ages: 5-12



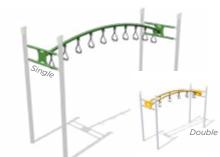
Loop Rung Straight, 90° 8' Length Ages: 5-12



270° Circle Ring Ages: 5-12



Straight, Zig-Zag, Wavy, 90°, Arched 8' or 12' (Straight Only) Length Ages: 5-12



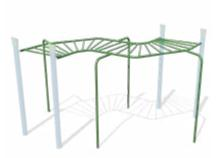
Single & Double Arched Trapeze Ring 12' Length Ages: 5-12



Wavy Deep Rung 8' Length Ages: 5-12



360° Orbital 8' Length Ages: 5-12



Offset Straight Rung 14' Length Ages: 5-12



Single & Double Parallel Bar 8' Length Ages: 5-12



8' Length Ages: 5-12




Over Under 8' Length Ages: 5-12

Slides
















Right Config.: 4' & 5' Deck Heights Ages: 2-5, 5-12 5' Double Curve Slide Also Available Ages: 2-5, 5-12

Double Entry Chute Slide 4' to 8' Deck Heights Multiple Configs. Ages: 5-12 Ages: 2-5, 5-12



Over & Under Chute Slide 8' Deck Height Multiple Configs.

Ages: 5-12

2' to 8' Deck Heights Ages: 2-5, 5-12

Straight Tube Slide 90° Turn Tube Slide 2' to 8' Deck Heights Left and Right Configs.

Ages: 2-5, 5-12 Available for 5" Posts with 48" Decks or 3.5" Posts with 46.5" Decks Zig-Zag Tube Slide

4' to 8' Deck Heights Left and Right Configs. Ages: 2-5, 5-12

Available for 5" Posts with 48" Decks or 3.5" Posts with 46.5" Decks

Tube-to-Chute Slide 8' to 14' Deck Heights Left and Right Configs. Ages: 2-5, 5-12



Triple Bedway Slide Decks: 5' Ages: 2-12



Roller Slide 5' Deck Height Ages: 2-12



Single Stainless Steel Slide Decks: 3' to 8'

Ages: 2-5, 5-12



Double Stainless Steel Slide Decks: 3' to 8'

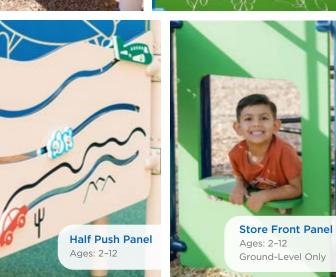
Ages: 2-5, 5-12



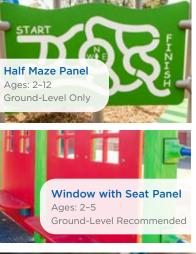
Ground-Based & Standard Activity Panels





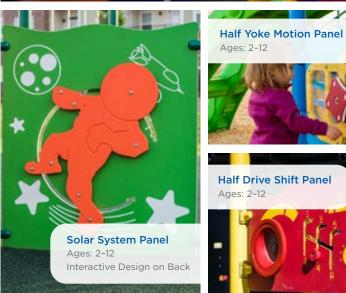


Gear Panel Ages: 2-12











Tri-Yoke Panel Ages: 2-12



Radar Station Panel Ages: 2-12



Clock Panel Ages: 2-12



Radial Engine Panel Ages: 2-12



Bubble Panel Ages: 2-12



Animal Maze Panel Ages: 5-12



Race Car Panel Ages: 2-12



Window Panel Ages: 2-5 Ground-Level Recommended



Crawl Through Panel Ages: 2-12 Ground-Level Only



Slotted Panel Ages: 2-12



Starburst Panel Ages: 2-12



English to Spanish


Ages: 2-12



Tic-Tac-Toe Panel Ages: 2-12



Driving Panel Ages: 2-12



Geo Panel Ages: 2-5



Alpha Panel Ages: 2-5



Braille Panel Ages: 5-12



State Panel Ages: 2-12 Available for All States



Iris Panel Ages: 2-12 New!






Half Gear Panel Ages: 2-12 Ground-Level Only



Frog Crawl Through Panel Ages: 2-12 Ground-Level Only



Ball Toss Panel Ages: 2-12 Ground-Level Only



Back Spaceship Panel Ages: 2-12



Puppet Ages: 2-12



United States Map Panel Back Ages: 2-12



Fire Truck Engine Panel Back Jump Panel Ages: 2-12



For a 36" Deck Height



Monkey Panel Ages: 2-12



BUTTERFLIES FLUTTER

Snake Panel Ages: 2-12

Butterfly Panel

Ages: 2-12



Wonders of The World Finger Maze Panel Ages: 5-12



Alien Maze Panel Ages: 2-5





Piano Panel Ages: 2-12

Back

Pipe Wall Ages: 2-12 With or Without Wheel



Pirate Hide & Seek Ages: 2-12

5 Panel Set



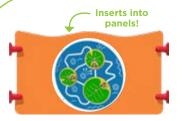
Din-O-Find Hide & Seek Ages: 2-12 4 Panel Set



Transportation Hide & Seek Ages: 2-12 5 Panel Set



Monster Hide & Seek Ages: 2-12 5 Panel Set



Pond Explorer* Ages: 2-12



Kaleidoscope Ages: 2-12



Spin Maze Ages: 2-12



4 In A Row* Ages: 2-12



Snake Tile Slide* Ages: 2-12

Solar Explorer*

Ages: 2-12



Fish Tile Slide* Ages: 2-12



Butterfly Tile Slide* Ages: 2-12



Frog Tile Slide* Ages: 2-12



Flower Explorer* Ages: 2-12



Spider Explorer* Ages: 2-12



an asterisk (*) can be double-sided. Pair two panels with an asterisk to create your own doublesided activity panel.







Integrated Composer Ages: 2-12

Ground-Level Only

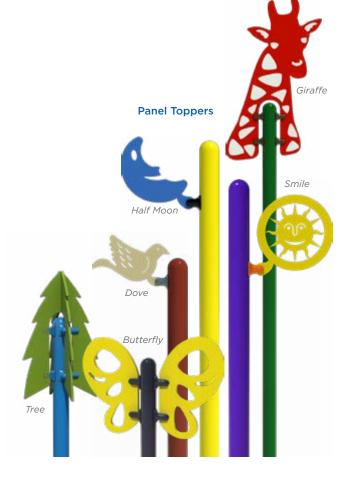


Toucan Panel

Ages: 2-12

Panel Accessories & Decks








Diagonal DeckFor 3.5" and 5" posts




Half Hex Deck
For 3.5" and 5" posts




Sun Deck
For 3.5" and 5" posts
Not for 46.5" openings
Includes Gate or Gate and
Steering Wheel



Rectangle Deck Available for 3.5" posts



Hex Deck
For 3.5" and 5" posts



Square Deck
For 3.5" and 5" posts



Triangle Deck
For 3.5" and 5" posts



Transition DeckFor 3.5" and 5" posts



Tower Deck For 5" posts



New! Hex Center Access Climb Deck For 5" posts

Ramps & Stairs




Sensory Ramp

Available for 5" Posts Only

Available Activities:

- Duo Musical Instrument
- Solo Musical Instrument
- Ball Maze
- Kaleidoscope
- Pond & Flower Explorer
- Frog Slide Tile
- 4 in a Row



ADA Ramp with Handrails Available for 5" Posts Only 6' or 12' Length Single or Double Width Available



Available for 5" Posts Only 6' or 12' Length Single or Double Width Available



Available for 5" posts 6' or 12' length Single Width Available



ADA Transition
Station
3' and 4' Deck Heights
Left and Right Configs.



Ground-to-Deck Stairs 2' to 6' and 8' Deck Heights



Single Step 12" to 16" Deck Heights Available With or Without Handles



Deck-to-Deck ADA
Transition Stair
12", 16", 24", 32", or 36"
Elevation Change



Deck-to-Deck
Transition Stair
21" and 33" Incline

Components 139

Modular Shades Roofs









Shingle Square Roof For Square and Rectangle Decks



Ridge Square Roof For Square and Rectangle Decks



For Square and Rectangle Decks



Ridge Gable Roof For Square and Rectangle Decks



Shingle Hexagon Roof For Hexagon Decks





Side Accent Color Panel Available



Octagon Metal Roof New! For Octagon Decks



Square Shade

- For Square Decks
 12' Size
 Glide Elbow™ Fabric Release



Rectangle Shade

- For Rectangle Decks

- Multiple Sizes
 For 3.5" Diameter Posts
 Glide Elbow™ Fabric Release



Hexagon Pinwheel Shade

- For Multiple Deck Shapes
- 12' and 16' Sizes
 Glide Elbow™ Fabric Release
- Patented Design



Quad Sail Shade

- For Square Decks
 Multiple Sizes
 Glide Elbow™ Fabric Release



Hexagon Shade

Dueling Eclipse Shade

Patented Design
Glide Elbow™ Fabric Release

• For Square Decks

Varying Sizes For 5" Diameter Posts Glide Elbow™ Fabric Release



- For Triangle Decks Forming an Octagon

- 14' 4" Size
 For 5" Diameter Posts
 Glide Elbow™ Fabric Release



Crescent Shade

- 7' 4" x 5' 3" Size
- Components 141









Top6

Safety Surfacing Types

Unitary Options

Poured In Place (PIP)

- Two-layer system
- High wear resistance
- Lower maintenance
- Great accessibility
- Add graphics and mix colors

Bonded Rubber

- Made from recycled shredded rubber
- Great accessibility
- Medium wear resistance
- Many color options

Rubber Tiles

- Easy to repair
- Highly accessible
- High wear resistance
- Lower maintenance

- Looks like natural grass
- Impact layer and wear layer
- Medium wear resistance
- Low maintenance

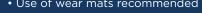
Loose Fill Options


Loose Fill Rubber

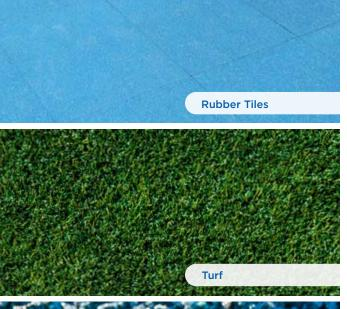
- Made from recycled shredded rubber
- High wear resistance
- High impact attenuation rating
- Mold, animal, and insect resistant

Engineered Wood Fiber

- Economical initial cost • Specifically for playgrounds
 - Requires regular maintenance
 - Use of wear mats recommended













Order These If You're Purchasing a Steel Playground

These steel playground kit options include one timber and stake(s). The 4' option includes 1 stake and the 6' option includes two stakes.

Length	Item Number
4′	90022004XX
6′	90022006XX
Border Cap	BMP-0002XX

Order These If You're Purchasing a Recycled Playground Each item must be purchased separately.

Length	Item Number
4′	LT-4
6′	LT-6
Border Cap	BMP-0002XX
Timber Stake	LTH

4' x 8" Landscape Timber



Order This If You're Purchasing a Steel Playground Model: TFR0634XX

Includes Timber and Timber Stake

Order These If You're Purchasing a Recycled Playground Timber Model: LT-4-8 Stake Model: LTH

ADA Accessible Ramp System

Our ADA ramp systems allow for easier transitions into your timber-bordered play environment. Designed for timbers that are 12" high.



Order These If You're Purchasing a Steel Playground

	Item Number	Also Includes
Full		9 Stakes, 2 End Caps
Half	TFR0591XX	6 Stakes, 2 End Caps

Order These If You're Purchasing a Recycled Playground

System	Item Number		Also Includes
Full			9 Stakes, 2 End Caps
Half	TCF0077XX	60" x 43"	6 Stakes, 2 End Caps

Age Safety Signs

23 ½" x 15 ½" 2-5: TFR19771XX 2-12: TFR19772XX 5-12: TFR19773XX







Fitness Equipment













Pull Up and Chin Up Bar Model: 60019403XX Add-On Instructional Sign Model: 60019453XX



Spring Up Bars Model: 60019410XX

Add-On Instructional Sign Model: 60019460XX

Pull-Up and Dip Station Model: AFT14031XX


Add-On Instructional Sign Model: TFR0588XX In-Ground Kit Required: FIT14050XX



Jump Touch Beam Model: 60019406XX Add-On Instructional Sign Model: 60019456XX



Stretching Post Model: 60019404XX Add-On Instructional Sign Model: 60019454XX



Parallel Bars Model: 60019401XX Add-On Instructional Sign

Model: 60019451XX



Model: AFT13972XX Add-On Instructional Sign Model: 60019457XX In-Ground Kit Required: FIT14050XX



Beam Jump

 Vertical Ladder Stretching Post

• Pull Up and Chin Up Bars • Balance Beam

• Jump Touch Beam

• Parallel Bars

Fitness Course

Our 10 Station Fitness Course includes all the equipment seen here, plus three signs that have instructions for each piece of equipment.

Model: 60019400XX

• Sit-Up Bench

• Spring Up Bars

• Horizontal Ladder


Sit-Up Bench

• 3 Large Instructional Signs

Fitness Equipment







Instructional Sign with Post & **Instructional Sticker**



Plyometric Box

Ages: 13+ Instructional Sign Included Heights Available:

6" Model: UP172 **12**" Model: UP173

18" Model: UP174 **24"** Model: UP175



Horizontal Chin-Up Station

Model: UP183 Ages: 13+

Instructional Sign Included



Balance Plank Station

Model: UP176 Ages: 13+

Instructional Sign Included



Balance Board Station

Model: UP177 Ages: 13+

Instructional Sign Included



Push-Up Station

Model: UP224 Ages: 13+ Instructional Sticker Included



Leg Press

Ages: 13+

Instructional Sticker Included



Lat Pull Down

Ages: 13+

Instructional Sticker Included Surface UP165SM In-Ground UP165S



Accessible Lat Pull Down

Ages: 13+ Instructional Sticker Included Surface UP180SM In-Ground UP180S



Accessible ADA Chest Press

Ages: 13+ Instructional Sticker Included Surface UP179SM In-Ground UP179S



Sit-Up/Back Extension

Ages: 13+ Instructional Sticker Included Surface UP168SM In-Ground UP168S



Recumbent Cycle

Ages: 13+ Instructional Sticker Included Surface UP215SM In-Ground UP215S



Hand Cycle Ages: 13+

Instructional Sticker Included Surface UP216SM In-Ground UP216S



Accessible ADA Hand Cycle Ages: 13+

Instructional Sticker Included Surface UP217SM In-Ground UP217S



Energy and Strength Wheels Ages: 13+

Instructional Sticker Included Surface UP191SM In-Ground UP191S



Skill Trainer

Model: UP354 Ages: 13+ Instructional Sticker Included



Assisted Balance Walk

Model: UP352 Ages: 13+ Instructional Sign Included



Model: UP353 Ages: 13+

Instructional Sign Included



Assisted Step Around

Model: UP355 Ages: 13+

Instructional Sticker Included



Assisted Functional Trainer

Model: UP351 Ages: 13+

Instructional Sign Included



Dog Park Equipment









Nice Turn Model: RECF0013XX



Step Up Model: RECF0005XX



Through the Target Model: RECF0006XX



Climb and Sit
Model: RECF0002XX



Limbone, Anyone?
Model: RECF0003XX



Hurdle Jump Model: RECF0007XX Sold as a set of 4



Through the Tunnel Model: RECF0004XX



Walk the Plank
Model: RECF0015XX



Leash Holder Model: RECF0022XX



Jump Through
Model: RECF0014XX



Let's Rest Model: RECF0009XX



High Jump
Model: RECF0011XX



Complete Your Space 151

Dog Park Equipment Packages



- Beginner course
- Discounted package pricing
- 32' x 37' recommended area
- Package includes Jump Through, Stepping Up, Let's Rest, Camel Hump Climber, Home Sweet Home, and Nice Turn





Model: RECF0017XX Features:

- Intermediate course • Discounted package pricing
- 28' x 33' recommended area
- Package includes Dog Log, Jump Through, Home Sweet Home, High Jump, Stepping Up, and Climb and Sit



Master Companion /

Model: RECF0016XX

- Features:
- Advanced course • Discounted package pricing
- 44' x 34' recommended area
- Package includes Through the Target, Dog Log, Walk the Plank, Limbone Anyone, Over and Under, and Home Sweet Home





• Small area course

Pawsitively Playful

- Discounted package pricing
- 30' x 27' recommended area
- Package includes Jump Through, Stepping Up, Home Sweet Home, and Nice Turn









Beggin' For More

Model: RECF0020XX Features:

Best in Show

Features:

Model: RECF0021XX

• Everything course

- Large area course
- 35' x 64' recommended area
- Package includes Camel Hump Climber, Through the Tunnel, Home Sweet Home, Dog Log, Jump Through, Let's Rest, Walk the Plank, High Jump, Stepping Up, and Over and Under













Complete Your Space

With Just One Company

Superior Shade

We offer shade structures for nearly every application. Shop our collection when looking for:

- Playground Shades
- Site Furnishing Shades
- Picnic Area Shades
- Bleacher Shades
 - And More!

Visit srpshade.com to learn more.

Superior Shelter

We offer shelter structures that provide protection from both the weather and the sun. Shop our collection when looking for:

- Picnic Pavilions
- Bleacher Covers
- Wayfinding Kiosks
 - And More!

Visit srpshelter.com to learn more.

Superior. Amenities

We offer a full line of benches, tables, and trash receptacles in a variety of styles.

Shop our collection when looking for:

- Tables
- Benches
- Trash Receptacles
 - Bike Racks
 - And More!

Visit srpsiteamenities.com to learn more.







SRPFX-50373





SRPFX-50372-01

Page 33

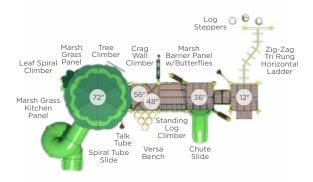




SRPFX-50043-R3

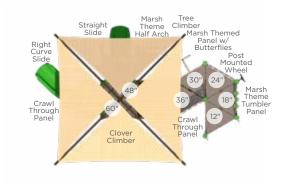
Page 33





SRPFX-50290





Play Structure Overhead Views

SRPFX-50218-R1

Page 34



SRPFX-50302-R3

Page 35

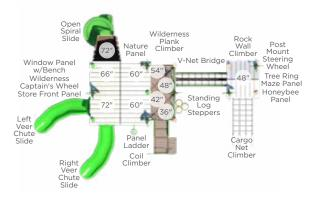


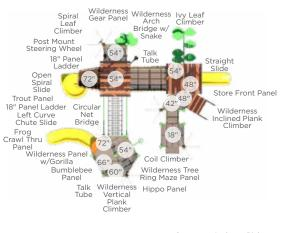
SRPFX-50108-R2

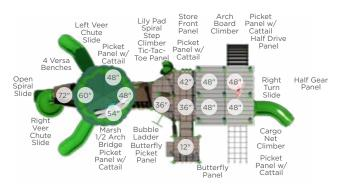


SRPFX-50333-01







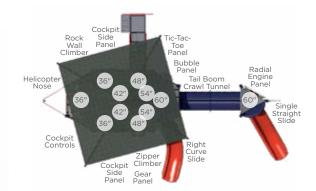




SRPFX-50183

Page 36





SRPFX-50303-03

Page 37

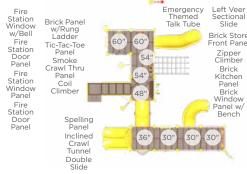




SRPFX-50162-03

Page 37





Dispatch Sign Panel Right Turn Slide

Fire Engine Cab Panel w/Maze Fire Engine Front Panel Fire Engine Cab Panel Panel Ladder Gear Panel Yoke Motion Pump Panel

Tower Sun Deck w/ Bench Talk Tube Zipper Climber

Double Straight Slide USA Map Panel

SRPFX-50390-R1

Page 38





Play Structure Overhead Views

SRPFX-50350

Page 38



SRPFX-50220-01



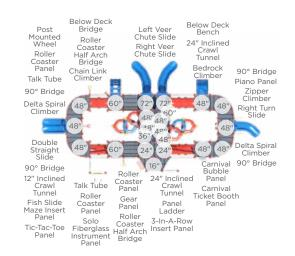
SRPFX-50222-02

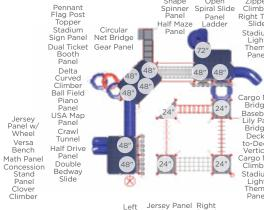
Page 39

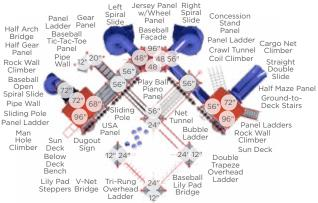


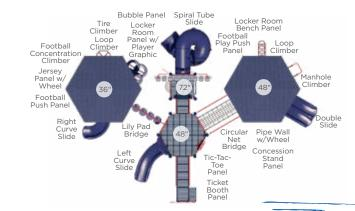
SRPFX-50240







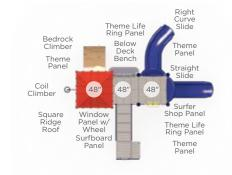






SRPFX-50078-R1

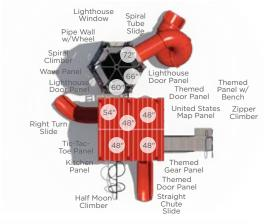
Page 40



SRPFX-50216

Page 41

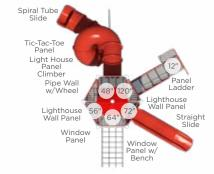




SRPFX-50234

Page 41

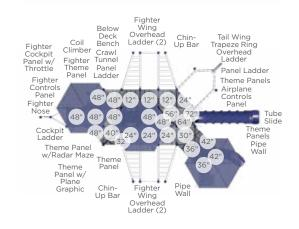




SRPFX-50308-S1

Page 42



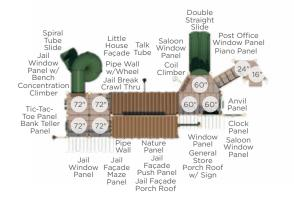


Play Structure Overhead Views

SRPFX-50074-R4

Page 42





SRPFX-50305

Page 43





SRPFX-50309

Page 43







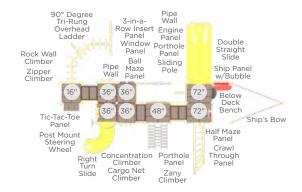
FX3-SHP212-001







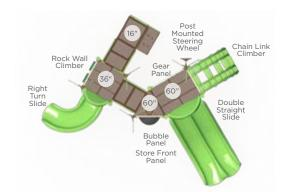




FX3-NAT212-004

Page 45

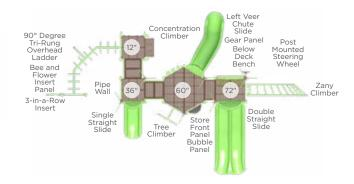




FX3-NAT512-008

Page 45

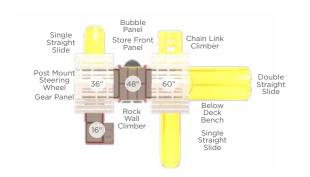




FX3-FRM212-001

Page 46

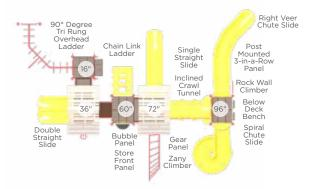




Play Structure Overhead Views

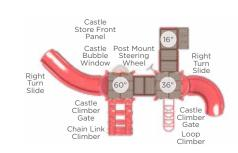
FX3-FRM512-001





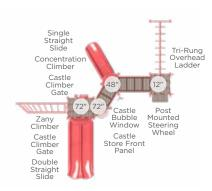
FX3-CAS212-001





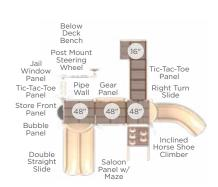
FX3-CAS512-001 Page 47





FX3-WST205-001







FX3-WST212-001

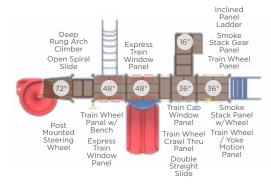




FX3-TRN212-001



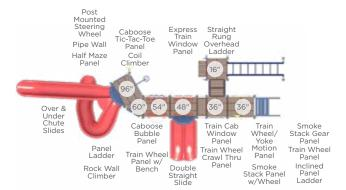




FX3-TRN512-001

Page 49

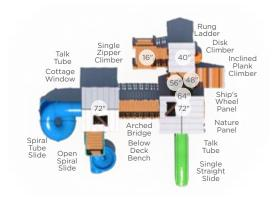




R3FX-30157-R1

Page 50

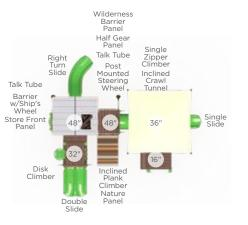




Play Structure Overhead Views

R3FX-30169

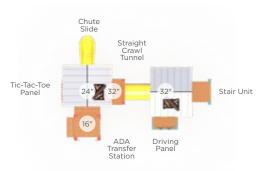




R3FX-30187

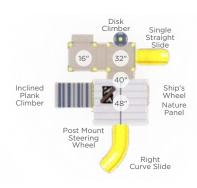
Page 51





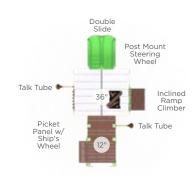
R3FX-30156





R3FX-30191







R3FX-30076-B



R3FX-30076-A-R2

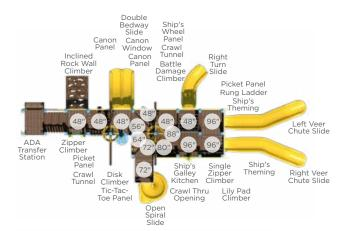



R3FX-30091-003

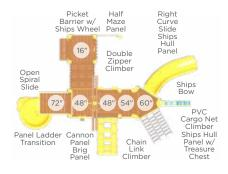


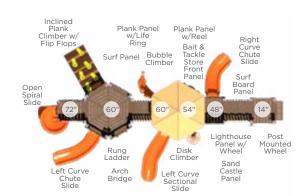








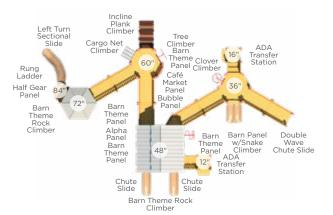




Play Structure Overhead Views

R3FX-30072-R1

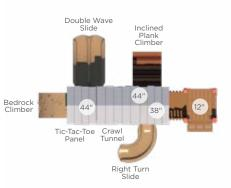




R3FX-30038-R1

Page 54





R3FX-30055-R4





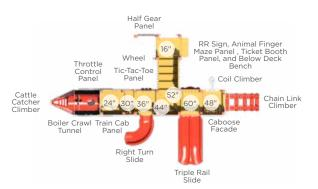
R3FX-30082-R2





R3FX-30093-003

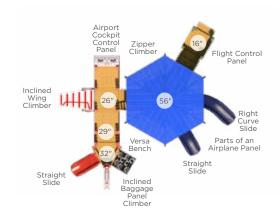




R3FX-30024-R1

Page 56

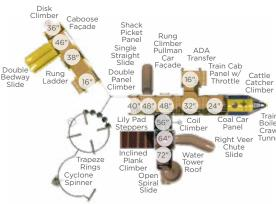




R3FX-30029-R2

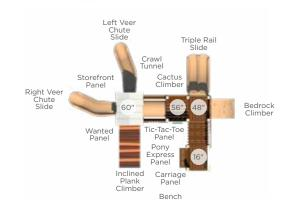
Page 57





R3FX-30099





Play Structure Overhead Views





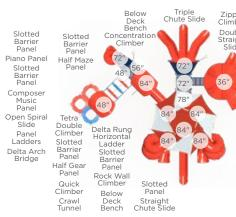
FXT-50000





FXT-50003





Climber Slotted Barrier Panel Half Yoke Motion Panel Bubble Panel Solo Fiberglass Music Panel Slotted Barrier Panel Tic-Tac-Toe Panel Center Access Ladder Below Deck Bench Cargo Net Climber

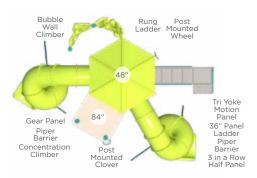
FXT-50023





FXT-50025 Page 60

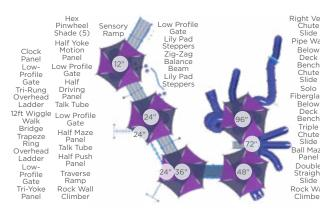




FXT-50015

Page 61

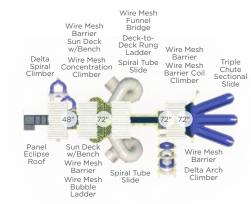




FXT-50012

Page 61

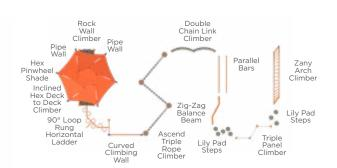




PS5-71362

Page 62



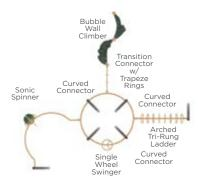


Play Structure Overhead Views

PA5-29292

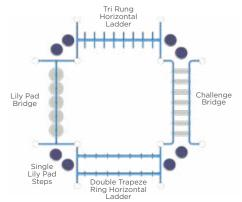
Page 63





PS5-70720

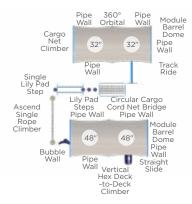




PS3-71361

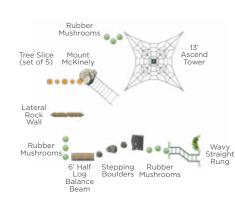
Page 64





PS5-71366





PS5-71364

Page 65



PS5-71363

Page 65



PS3-71844-1

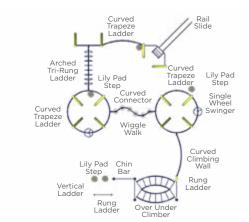
Page 66

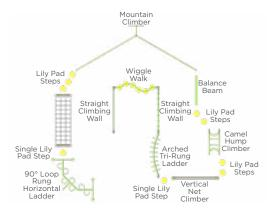


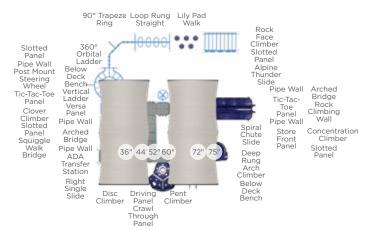
PS5-72546

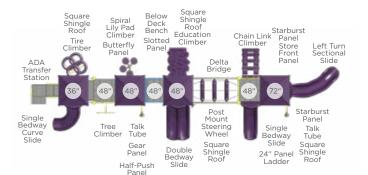
Page 67











Play Structure Overhead Views

PS3-33669-1

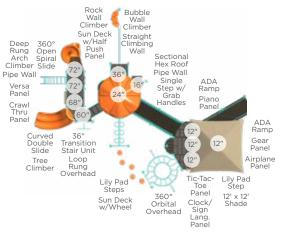


PS5-70851-2

Page 68



Straight Chute Slide Vertical Ladder Vertical



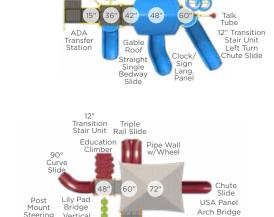
PS3-71021

Page 68



PS3-71392-1





ADA Transfer Station



PS3-70058

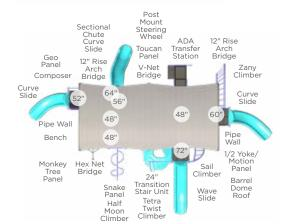




PS3-71784-1

Page 70

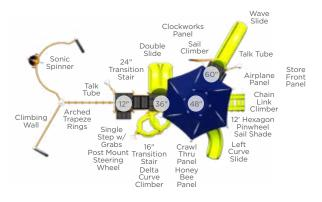




PS3-71731-1

Page 70





PS3-71814

Page 71

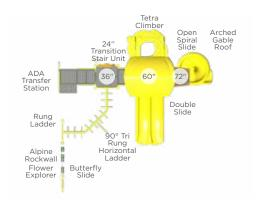




Play Structure Overhead Views

PS3-72372

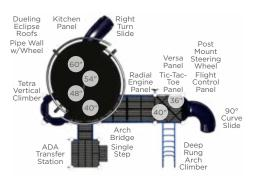




PS5-71096

Page 72

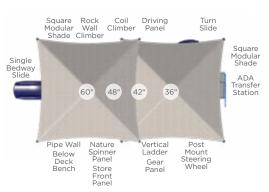




PS3-71067


Page 72





PS3-71313

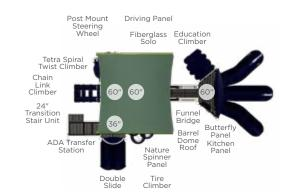






PS3-71816

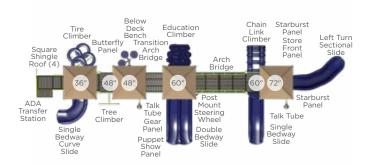




PS3-33461-2

Page 74






PS3-70570

Page 74

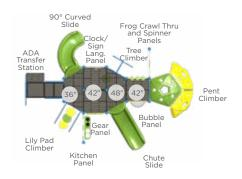




PS3-31908

Page 75





Play Structure Overhead Views

PS5-70244-4

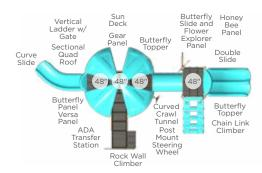
Page 75





PS3-72374






PS3-71835





PS3-72373







PS3-71032

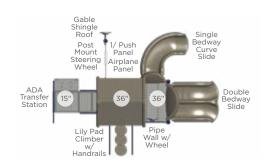




PS3-71158

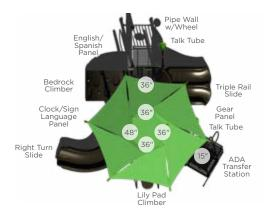
Page 78





PS3-71586

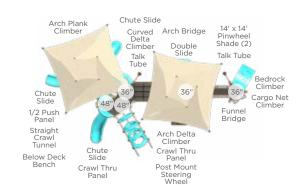




PS5-72553

Page 79



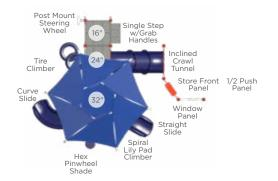


Play Structure Overhead Views

PS3-71968

Page 79

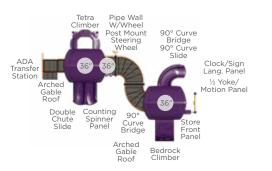




PS3-71098

Page 80





PS3-71401

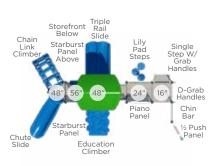
Page 80





PS3-31400-1



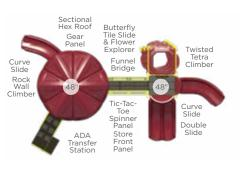




PS3-72549

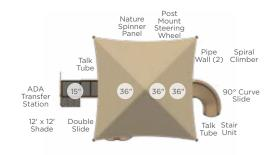






PS3-70693 Page 82

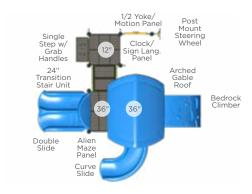




PS3-72216

Page 82






PS3-31905

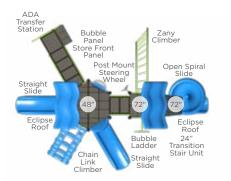
Page 82





Play Structure Overhead Views





PS3-32207 Page 83





PS3-72338 Page 83









Ordering is as easy as contacting your local Superior sales representative. They'll answer any questions and provide up-to-date pricing and shipping information for our products. To start, visit srpplayground.com/why-superior/materials to find your local representative's contact information. Superior also makes it easy for clients to buy by utilizing reputable national purchasing cooperatives.

State-Specific Opportunities



The NASPO ValuePoint Cooperative Purchasing Organization is available to all public agencies, institutes of higher education, political subdivisions, and, in some cases, non-profit organizations in states who have obtained a NASPO ValuePoint Participating Addendum. Currently, we have partnered with the following states under NASPO ValuePoint Master Agreement No.: 6482.

- Kansas
- Montana
- New Mexico
- New York
- North Dakota
- Oregon

- Oklahoma
- South Carolina South Dakota
- Utah
- Washington
- And More!

For Businesses



A UNITED COMMUNITY BANK COMPANY

Navitas Credit Corporation is a nationwide direct lender with a focus on small and medium sized businesses. Navitas provides capital in the form of leases and loans to assist businesses in acquiring the equipment and financing they need to grow and stay competitive.

For Government Entities



BuyBoard is an online purchasing cooperative that gives its members best pricing on products, equipment, and services that they use every day. Members save time and resources because the competitive procurement process has already been completed. BuyBoard's nationwide members include those in public schools, municipalities, county government, and all types of local government agencies and non-profits.



HGACBuy is a cooperative purchasing network available to local governments, state agencies, and certain non-profit corporations nationwide. All products offered by HGACBuy have been awarded through a public competitive process. To become a member of HGACBuy and to view products like ours, visit hgacbuy.org.



GSA Advantage! is an online cooperative purchasing program that provides access to thousands of products and services. State and local government entities can take advantage of this buying power to get you the best value and price.

For Everyone

Our Certified Partners have extensive knowledge and training in all Superior products. Find your closest representative by visiting srpplayground.com and clicking "Contact a Representative."



In our effort to provide safer, quality play products for children, our products meet or exceed the standards set forth by the below organizations. Additionally, we follow our own strict in-house standards and guidelines.

International Play Equipment Manufacturers Association™

In the interest of playground safety, the International Play Equipment Manufacturers Association (IPEMA™) provides a thirdparty certification service whereby a designated independent laboratory, TÜV SÜD America Inc., (TÜV), validates an equipment manufacturer's certification of conformance to the standards below.

- ASTM F1487-11, excluding sections 7.1.1, 10 and 12.6.1: Standard Consumer Safety Performance Specification for Playground Equipment for Public Use
- CAN/CSA-Z614-14, excluding clauses 9.8, 10, and 11: Children's Playspaces and Equipment

A list of current validated products may be viewed on their website at www.ipema.org. SRP is a member of this organization.



American Society for Testing and Materials

The American Society for Testing and Materials (ASTM) is an independent and world renowned developer of

technical standards utilized in testing a multitude of products. ASTM developed F1487 Standard Consumer Safety Performance Specifications for Playground Equipment for Public Use. The current standard is F1487-11, published in 2011.



U.S. Consumer Product Safety Commission

The U.S. Consumer Product Safety Commission (CPSC) presents safety guidelines through the publication of

their Public Playground Safety Handbook. This handbook promotes greater safety awareness among those who purchase, install, and maintain public playground equipment. The handbook can be viewed on the CPSC's website, cpsc.gov.



The U.S. Access Board is a federal agency that promotes equality for people with disabilities. They've developed guidelines and standards for built environments, such as playgrounds

ISO 9001 and ISO 14001

ISO industry certification processes are issued by International Organization for Standardization. ISO 9001 is used to measure manufacturing standards and to certify company compliance with quality management systems covering design, development production, installation, inspection, and testing. ISO 4001, also known as the "Green Certification," specifies the requirements of an organization having an environmental management system (EMS). SRP's steel playground line is manufactured in an ISO 9001 and ISO 14001 certified facility

PCI 4000

Certification by the Powder Coating Institute recognizes competency and processes in place to consistently produce highquality powder coated products. PCI certification is the result of an extensive and rigorous audit process and SRP's steel playground manufacturing facility has this certification.

In-House Standards

At Superior, we only use quality playground materials. Our playgrounds are proudly made in the USA and are built to last.

To ensure the safest play for your children, we offer:

- Quality control inspection on all parts and shipments
- All products must pass inspection in our IPEMA Certified In-House Testing Facility
- In-house production of most products
- All products meet or exceed CPSC, ASTM, and ADA Safety Guidelines
- On-staff CPSI certified employees
- Local field factory trained installation technicians
- Direct connect component attachment system
- Products constructed from Allied's heavy-wall galvanized Goled steel tubing, which is protected by Allied's patented Flo-Coat® process that uses triple-coat corrosion protection (zinc, conversion coating, and clear topcoat) to provide a smooth, shiny appearance that is unmatched in strength and durability

We Use Quality Playground Materials

Learn more about the materials we use in our playgrounds by visiting srpplayground.com/why-superior/materials.





Our warranty guarantees years of unlimited fun. **View our full warranty by visiting us online at <u>srpplayground.com/warranty</u>.**

Superior Recreational Products (SRP) warrants that its product will be free from defects in materials and workmanship as well as maintain structural integrity for the periods listed below from the date of invoice and once SRP has been paid in full. This warranty is in effect only if the product has been assembled and installed strictly in accordance with the setup instructions provided by SRP, good construction practices, and has been subjected only to normal use and exposure.

- Lifetime* Warranty on playground steel and recycled posts, all stainless steel hardware, c-line fittings, and aluminum post caps
- 20-Year Limited Warranty on steel Shade structures
- 15-Year Limited Warranty on playground pipes, rungs, loops and rails, roto-molded plastics, HDPE plastic sheets, punched steel decks, and recycled decks
- 10-Year Limited Warranty on shade fabric and Ascend Rope Climber cable breakage
- 5-Year Limited Warranty on powder coat and climber nets and cables
- 3-Year Limited Warranty on electronic play and Ascend Rope Climber flexible rubber belting
- 1-Year Limited warranty on moving parts, Shade cable, and materials not covered above

Limited Warranty: Structural Steel

SRP offers a *Lifetime Limited Warranty on structural steel frames against failure due to rust-through corrosion under normal environmental conditions. Should the parts need to be replaced under the warranty, SRP will manufacture and ship new replacement parts at no charge for the first ten years, thereafter pro-rated at 50% for the second ten years and 25% from there on. Workmanship is warranted for a period of five years. This steel warranty shall be void if damage to the steel is caused by the installer or from physical damage, damage by salt spray or sprinkler systems, contact with chemicals, chlorine, pollution, misuse, vandalism, or any act of God.

Limited Warranty: Powder Coat

Superior Recreational Products offers a 5-year Limited Warranty for standard powder coating and a 7-Year Limited Warranty for Corrosion Defense Package powder coating to the original purchaser. This Limited Warranty is for factory applied finish only. Damage occurring from shipping, erection, vandalism, accidents, or field modification is not covered in this limited warranty and will require field touch-up immediately and periodically thereafter. The owner must report any defect in powder coat at the time the installation is completed. Not covered by this Limited Warranty are acute angles, welds, and end plates.

The Limited Warranty for powder coating provides the following after a 5-year exposure period when applied according to the recommendations listed on the product's technical data sheet and appropriate surface preparation has been utilized.

- The coatings shall retain their original color with a ΔE of <7.5 units for high chroma colors (yellows, reds, oranges, etc.) and a ΔE of<5.0 units for low chroma colors, when tested in accordance with ASTM D 2244.
- The coating shall retain a minimum of 50% of its original gloss level after washing, when tested in accordance with ASTM D 523.
- The coating shall exhibit chalking no worse than numerical rating of 6, when evaluated in accordance with ASTM D 659-80.

Stainless Steel Series (Powered by Playdale Playgrounds)

Playdale Playgrounds warrants its products to the original customer to be free from structural failure due to defect in materials or workmanship during normal use and installation in accordance with the published specifications. The warranty shall commence on the date of the invoice and terminate at the end of the period on the full warranty statement. The warranty is valid only if the products are installed properly and in conformance of the specifications, installation guides, Playdale Playgrounds design layout, and properly maintained in accordance with the maintenance schedule provided within the installation instructions. Playdale Playgrounds reserves the right to accept or reject any claim in whole or in part. Playdale Playgrounds will not accept the return of any product without prior approval by Playdale management.

Electronic Pla

SRP guarantees the speakers, sound chips, and circuit boards used in the production of their electronic play products for 3 years, against electronic failure caused by manufacturing defects. This guarantee does not include failure as a result of any form of misuse, vandalism or neglect including, but not limited to accidental damage while changing the batteries or servicing the internal electronics, a failure to follow the battery replacement guide, the troubleshooting guide or the care and maintenance instructions for the electronics units.

Pricing, Cancellation, Return, and Shipping Policies

All prices are F.O.B. factor and do not include freight, installation, shipping and handling, surfacing, or applicable taxes. All prices listed were current at the time of printing and in U.S. currency. Prices are subject to change without notice. To view our return policy, please visit superiorrecreational products.com/returns. For information on Return Material Authorizations please call 1.800.327.8774. To view our shipping policy, please visit superiorrecreational products.com/shipping. For any further information, please call 1.800.327.8774.

*For the purpose of this warranty, lifetime encompasses no specific term of years, but rather that seller warrants to its original customer for as long as the original customer owns the product and uses the product for its intended purpose that the product and all parts will be free from defects in materials and manufacturing workmanship. This warranty does not cover damage caused by vandalism, misuse or abuse, altered or modified parts, or cosmetic damage such as scratches, dents, or fading or weathering and normal wear and tear. This warranty is valid only if the structures are installed in conformity with instructions provided by Superior Recreational Products using approved Superior Recreational Products parts. Superior Recreational Products will deliver the repaired or replacement part or parts to the site free of charge, but will not be responsible for labor or the labor costs of replacement. Warranty claims must be filed within the applicable warranty period and accompanied by a sales order or invoice number.

Color Options

Metal Colors

Plastic Colors




Activity Panel & Panel Colors



Shade Colors | More Available!



Steel Deck Colors



Ascend Rope Colors



Recycled Deck & Post Colors



Belt Seat Colors



185

184

Color Schemes



Cream



Robin Egg Brown Beige



Del Rio

Vanilla

Azure

Beige

Beige

Orange






- Red
- Yellow
- Sky Blue
- Yellow



Parrot

- Yellow
- Sky Blue
- Red
- Spring Green
- Rivergum





Spring Bloom

- Sky Blue
- Spring Green
- () White
- Orange
- Rivergum



Spring Storm

- Champagne
- Spring Green
- Black
- Sky Blue
- Lime



Oasis

- O White
- Blue Orange
- Spring Green
- True Blue



Yellow



Vanilla

Aqua Vista

Metallic

White

Orange

Azure Steel Gray

Butterscotch

- Chartreuse
- Beige Burgundy
- Lime

Kraftsman Commercial Playgrounds & Water Parks

19535 Haude Rd. Spring, TX 77388 800.451.4869 info@kraftsmanplay.com

kraftsmanplay.com















